

# Collecting Patient Feedback as a Means of Monitoring Patient Experience and Hospital Service Quality – Learning from a Government-led Initiative

Sirou Han<sup>1,2</sup>, Min Xu<sup>1</sup>, Jiahui Lao<sup>3</sup>, Zhanming Liang<sup>4</sup>

<sup>1</sup>Hospital Administration Department, The Second Affiliated Hospital of Shandong First Medical University, Taian, People's Republic of China; <sup>2</sup>School of Public Health, Shandong First Medical University (Shandong Academy of Medical Sciences), Jinan, People's Republic of China; <sup>3</sup>Center for Big Data Research in Health and Medicine, The First Affiliated Hospital of Shandong First Medical University & Shandong Provincial Qianfoshan Hospital, Jinan, People's Republic of China; <sup>4</sup>College of Public Health, Medical and Veterinary Sciences, James Cook University, Townsville, QLD, Australia

Correspondence: Min Xu, Hospital Administration Department, The Second Affiliated Hospital of Shandong First Medical University, No. 366 Taishan Street, Taian, Shandong Province, 271000, People's Republic of China, Tel +86-137-9112-0603, Email 13791120603@139.com; Zhanming Liang, College of Public Health, Medical and Veterinary Sciences, James Cook University, JCU Townsville Campus, Douglas, Building 41, Room 217, Townsville, QLD, 4870, Australia, Tel +61-7-4781-5040, Email zhanming.liang@jcu.edu.au

**Purpose:** Patient feedback plays a significant role in hospital service improvement. However, how to encourage patient feedback that can guide hospital service improvement is still being explored. By examining patient feedback data related to a tertiary hospital in China that was collected from the “12345” Government Service Convenience Hotline (GSCH), the paper discusses the learnings from GSCH in encouraging patient feedback and how quality improvement initiatives have effected the number and types of complaints made by patients and their families via GSCH.

**Methods:** The study retrospectively collected and analyzed complaints on a Tertiary General University-affiliated hospital made via GSCH between 2016 and 2020. Patient care process-related complaints were coded using the health care complaint analysis tool (HCAT) and other complaint data were categorized based on the nature of the complaints. The autoregressive integrated moving average (ARIMA) models and mosaic plots were used to observe complaints trends and different complaint variables, respectively. The relationship between various quality improvement initiatives introduced since 2018 and patient complaints was also tested.

**Results:** Close to 67% (n=2688) of calls made to the GSCH hotlines about the hospital were classified as a complaint including 60.6% vs 39.4% related to patient care process and nonpatient care process, respectively. For patient care process-related complaints, specifically against departments and personnel, 57.72% (n=961) were on clinical departments and 55.87% (n=471) were on doctors. Comparing the proportion of the complaint data in different categories in the two-year period of 2017–2018 and 2019–2020, an increase in management problems (47.73% vs 58.50%,  $P<0.001$ ) and decrease in relationship problems (33.65% vs 25.69%,  $P=0.002$ ) were recorded.

**Conclusion:** A unified, transparent, and impartial GSCH platform greatly encourages feedback from patients and families. Feedbacks provide evidence to guide health care organizations in improving the overall experience of patients and the quality of services that they provide.

**Keywords:** patient feedback, medical service, hospital management, hotline, quality improvement, hospital services

## Introduction

Since its inception in 1988, the concept of “patient-centered care” has identified eight characteristics as the most important indicators for improving quality and safety, two of which are respect for the patient’s values, preferences and expressed needs, and the involvement of family members and friends in the care process.<sup>1</sup> Patient feedback can

promote patient participation, safeguard the patient's right to autonomy and shared decision-making, enhance communication and trust between doctors and patients, and contribute to achieving high quality care.<sup>2,3</sup>

Patient participation has been recognized as a means of improving service quality as it contributes to identifying existing or potential medical problems and provides valuable first-hand experience for the development of medical services.<sup>4,5</sup> It can predict quality results, service effectiveness and efficiency.<sup>6</sup> It can also effectively reduce patient injury and associated medical cost<sup>7,8</sup> and is emerging as an important measure of improved health outcomes.<sup>7</sup> Actively seeking patient feedback on matters related to patient experience and expectations not only inform service improvement, but also improve patients' trust, thus maximizing the appropriateness of services and the service improvement efforts.<sup>7</sup> It is evident that the development of credited channels for patient feedback is important to allow patients to express their views and concerns, and seek help without the fear of being treated differently and unfavorably. Systematically analyzing patient complaints can prompt service providers to improve health services in a timely manner which can reduce medical errors and improve patient care process.<sup>9,10</sup> A good feedback system is a key enabler for the adoption of a patient-centered approach transforming patient and families' participation in the diagnostic and treatment processes from being passive to active which not only improves service and patient outcomes, but also encourages higher level of compliance from patients in the treatment process. Ultimately, it contributes to the improvement of working relationships between patients, clinicians, and service providers.<sup>11–13</sup>

## The Patient Feedback System

Globally, various platforms have been adopted to enable patient feedback on a broad scale, such as the centralized complaint handling service by the National Health Service in the UK;<sup>14</sup> the consumer assessment of healthcare providers and systems<sup>15</sup> for patient complaint data platform (PCDP) and Center for Patient and Professional Advocacy (CPPA) for patient advocacy reporting system in the US,<sup>16</sup> and the formal patient complaint channels established by the health complaints commissions (HCCs) and the Australian Health Practitioners Regulation Agency in Australia.<sup>17</sup> However, the inaccessibility or inappropriateness of patient feedback tools and the tension caused by unreasonable handling of patient feedback can suppress the participation and authenticity of patient feedback. This may present a “feedback fatigue” that results in ineffective communication and engagement with patient feedback.<sup>18</sup> Feedback reported to the central system independent of health service providers can increase patients' confidence in the protection and respect of their confidentiality and ensure the reliability of the data collected, hence maximizing the value of patient participation.<sup>6,19</sup>

## Using Patient Feedback to Guide Service Improvement

Turning complaints data into useful information that can guide service improvement could be another challenge when the text is unstructured, multifaceted, and existing as a free narrative. The process of investigating and translating complaints data into meaningful information are complex, time-consuming, and labor intensive.<sup>20</sup> To prevent using nonuniform standard research methods that affect the reliability and effectiveness of research results, Gillespie and Reader<sup>21</sup> developed the health care complaint analysis tool (HCAT) where its reliability and accuracy has been tested. HCAT has since been successfully applied in different regions and countries in categorizing and analyzing patient complaint/feedback data.<sup>22–26</sup> HCAT categories patient complaints into three main domains: clinical, management, and relationship. Each domain is further categorized into two or three subcategories: quality and safety for the clinical domain, environment and institution for the management domain and listening, communication, and respect and patient rights for the relationship domain.<sup>21</sup>

## Patient Feedback Improvement in China

Building trust and improving doctor–patient relationships have strategic importance in China.<sup>2</sup> In the notice on further strengthening patient safety management, the Chinese government requires the construction of a “government-led, social collaboration, public participation” pattern of patient safety work, to encourage patients to participate in patient safety activities. A Chinese government owned public service platform for various non-emergency appeals, namely the “12345” Government Service Convenience Hotline (GSCH) was first established in 1983 in Shenyang, the capital city of China's northeast Liaoning Province, then slowly introduced across China becoming a consistent feedback channel in all major

cities in recent years.<sup>21</sup> The GSCH is a platform that accepts all kinds of nonurgent appeals including patient feedback. Under the guidance of the General Office of the State Council, it was unified as the “12345” hotline, providing “7×24” all-weather manual service.<sup>27</sup>

In the medical field, GSCH encourages patients and their families to express views and concerns, share experience in the patient journey, and make suggestions which will then be provided to relevant health services or departments for consideration and action in a confidential and timely manner under strict guideline.<sup>27</sup> The GSCH will then follow up with callers to report on the associating actions addressing their complaints and to obtain feedback on their experience and satisfaction of the associating actions taken by the health services/hospitals/departments as a response to their initial complaints made via the hotline. This process ensures that patient's feedback is valued which further encourages the patient's willingness in participating in the care processes in order to improve the quality provision of medical services.

Although the feedback hotline has been open for residents in Shandong Province for more than a decade, the GSCH has only been fully functioning covering all major cities from 2017 and all regional cities from 2018 after significant efforts had been put into unifying and standardizing the hotline and promoting it for broader access. The improvement coincided with the quality improvement initiatives implemented in one of the major tertiary general university-affiliated hospitals (the hospital) in Jinan – capital city in Shandong province. To be compliant with the requirements of “Internet + Medical Health” of the Health Commission, the hospital began to gradually build its own smart service brand since 2018 with more than 10 initiatives successfully implemented across the hospital such as implementing an online appointment, application and initial diagnosis platform, implementing a multi-channel payment system, and digitized patient results from diagnostic testing and examination. An intelligent pandemic prevention access system has also been developed to ensure medical safety of patients since the COVID-19 outbreak.

By analyzing the patient complaint data concerning the hospital received via GSCH between 2016 and 2020, this paper aims to answer the following questions:

1. Have the efforts in unifying the GSCH and broadening its coverage significantly encouraged feedback provided by patients and families?
2. How have quality improvement initiatives implemented in the tertiary hospital affected the number and types of complaints made by patients and their families via GSCH?

By answering the above questions, factors that can encourage feedback from patients and families for service improvement purposes maybe identified to guide health care organizations in improving the overall experience of patients and the quality of services that they provide.

## Materials and Methods

This study retrospectively analyzed all 4,021 complaints against the hospital in Shandong Province, China through GSCH from 2016 to 2020, including 2,688 patient complaints, of which 1,630 were related to patient care process and 1,058 were not.

### Setting

The hospital, where patient complaint data was collected, services an area of more than 70,000 square meters with 95 clinical and medical technology departments, 3,217 inpatient beds with nearly 4,000 employees. Patient feedback hotline data from GSCH underwent a series of procedures such as standardized acceptance, immediate referral, time-limited handling and satisfaction evaluation. During the whole process, personal information and feedback of all callers are recorded and stored in electronic text files by the operator, and the callers were asked whether their personal information should be kept confidential.

### Coding and Analysis

All complaints recorded from GSCH were carefully reviewed. Data related to patient care process in the hospital were coded based on the HCAT domains (clinical, management, relationship), levels of severity (low, medium, high), level of harms (none, minimal, minor, moderate, major, catastrophic), and hospital departments that the complaints focused on. Harm and severity are

independent of each other. For example, a patient who describes a serious safety problem (such as a diagnostic error) may not be seriously hurt by the error. Complaints against staff member were further extracted and analyzed based on the following types: doctors, nursing staff, medical technicians, hospital logistics staff, auxiliary medical personnel, and hospital administrators/managers. Some information of the callers such as gender, whether they are patients or relatives of the patients who received the hospital services was also captured and analyzed. Data that are not related to care processes are separately coded based on the following services that the complaints concerned: hospital security services, parking services, fee and charges, and others.

## Reliability of Data Coding and Analysis

For effective and reliable analysis of the data related to patient care process, the researcher and author SH received online training and participated in the test provided via the HCAT website, and then independently coded all patient complaints data. All researchers discussed the difficulties and differences encountered in the coding process, before finally reaching a consensus. Ten percent of the patient complaints data were coded again after a period of time. Inter-rater reliability was accepted in category ( $\kappa=0.795$ ,  $P<0.001$ ), in severity ( $\kappa=0.814$ ,  $P<0.001$ ) and in harm ( $\kappa=0.919$ ,  $P<0.001$ ) by Cohen's kappa statistic. Besides, the complaint data of non-patient care processes were extracted into four main categories according to the complaint content after discussion. Coded data was cross-checked by senior author ZL for accuracy.

## Data Analysis

First, we described a change in the amount of complaints data obtained from the GSCH and made a prediction analysis using the time series model named ARIMA. It combined both autoregressive (AR) modelling and moving average (MA) modelling. The optimal model was selected based on the values of the Akaike information criterion (AIC) and the residual analysis was completed. The auto ARIMA function package in R software could quickly find the appropriate model, and Ljung-Box test could confirm that the temporal autocorrelation no longer existed in the model residuals ( $P>0.05$ ). Second, for data related to the patient care process, after being coded based on HCAT classification, was sorted through Microsoft Excel spreadsheets. Descriptive analysis was conducted to investigate the details about the domain, category, sub-category, severity, harm, stage, and background characteristics. Third, data not related to the patient care process were coded based on types of services of concern and sorted through Microsoft Excel spreadsheets. A descriptive analysis method was also performed. Partitions of chi-squared test is used to test whether the proportion change of all HCAT or non-HCAT data is significant ( $\alpha'=\alpha/(k+1)$ ,  $k$ =comparison times).

Fourth, mosaic plots were used to present the interaction relationship between different classification variables and using Pearson's chi-squared test of independence for the HCAT data. Every rectangular area is determined by the frequency of the data recoded, and the greater the frequency, the larger the area. Solid rectangular area boundaries correspond to more observations than expected and fewer dotted lines. The depth of the color is determined by Pearson's chi-squared test residual value. The absolute Pearson's chi-squared test residual value of gray is less than 2, light color is 2–4, and dark color is greater than 4. Two-sided probabilities that the absolute values of the residuals are 2 and 4 approximately corresponding to 0.05 and 0.0001, respectively. This used the code written by Gillespie and Reader.<sup>5</sup>

The statistical analyses were performed using R software, version 4.2.0 (R Foundation for Statistical Computing).

## Ethics Approval

This study was approved by the Medical Ethics Committee of the Second Affiliated Hospital of Shandong First Medical University (file number: 2022–093). This study strictly adhered to the ethical standards of the Declaration of Helsinki. All data collected are also subject to the data protection and privacy policy implemented by the university approved the ethic application of the project. No identifiable information/data was stored and data are only accessible by the relevant research team members of the project.

## Results

Between 1 January 2016 and 31 December 2020, a total of 4,021 calls concerning the hospital were made via the hotline by patients and families. Close to 67% of these calls were classified as a complaint (refer to Table 1).

During the study period, an average of 21.26 “complaint calls” were received per 100,000 patients of the hospital, ranging from 3.69/100,000 in 2016 to 47.31/100,000 in 2020. The annual complaints received between 2016 and 2020 are detailed in Table 2.

## Quantity and Variation

To understand the trends in patient complaints, monthly change in the number of complaints was plotted to predict out-of-sample patient complaints over the next 12 months using an ARIMA model for HCAT data (Figure 1) and non-HCAT data (Figure 2).

Both model specifications determined were ARIMA (2, 1, 0) × (1, 0, 0)<sub>12</sub>. The residuals of ARIMA in Figure 1 ( $q = 15.183$ ,  $df = 9$ ,  $P = 0.086$ ) and Figure 2 ( $q = 9.468$ ,  $df = 9$ ,  $P = 0.395$ ) were stationary by Ljung–Box test. Figure 1 showed that since the start of development of the GSCH platform, the data showed a clear upward trend in the number of patient complaints, only interrupted by the sudden drop when COVID-19 broke out suddenly. Consistent with changing trends in hospital outpatient and inpatient numbers, complaints tend to be low during the spring Festival and rebound rapidly after holiday peaks, as predicted by the model. According to the simulation results in Figure 2, the number of complaints related to nonmedical procedures were persistently high in 2021.

## General Information

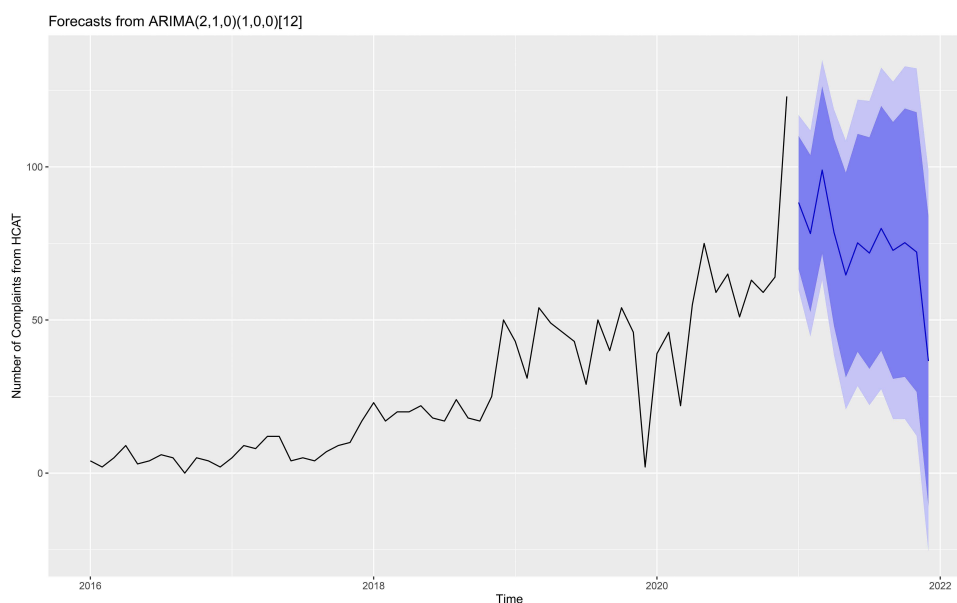
Among the callers who made the complaints, approximately 29% of them were patients ( $n=788$ ), the rest were patients' children or other family members either making complaints on the patient's behalf or on their own experience and/or problems encountered. The gender ratio of patient callers was 1:0.74 for male and female respectively, which is different

**Table 1** Nature of Calls to Patient Hotline

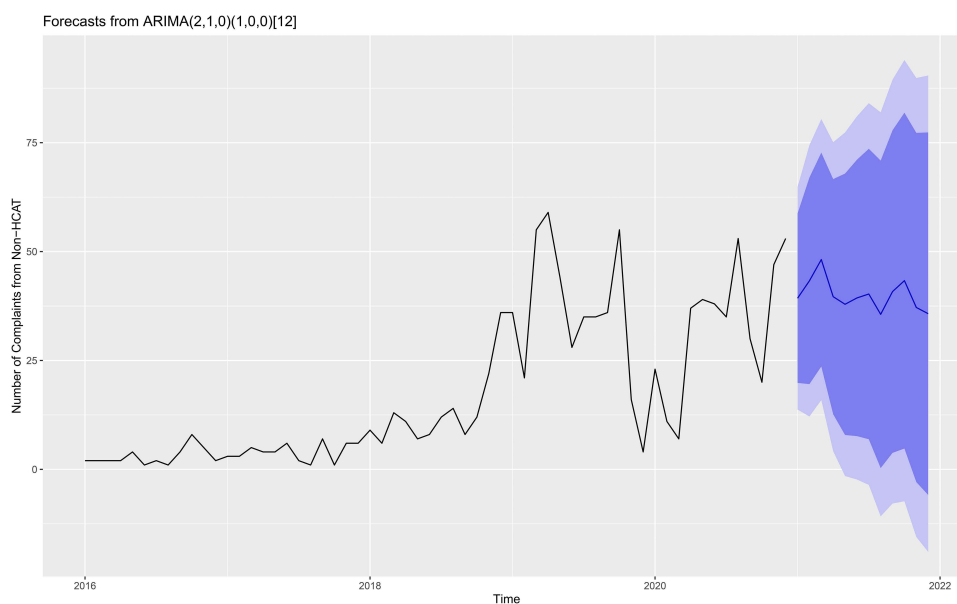
Nature of Calls from Patients and Families	Number and Percent of Calls	
Making a complaint	2688	66.85%
Providing positive feedback of services	367	9.13%
Seeking assistance	346	8.60%
Seeking for information and requesting consultation	391	9.72%
Various other matters that are not classified as a complaint	229	5.70%
Total	4021	100.00%

**Table 2** Types of Complaints Received Each Year Between 2016 and 2020

Year	Complaints in Relation to Patient Care Processes			Complaints not Related to Patient Care Processes	
	Number (N=1630)	Annual Increase %	Call Per 100,000 Patients	Number (N=1058)	Annual Increase %
2016	49	NA	3.69	35	NA
2017	102	108.16	7.03	48	37.14
2018	271	165.69	16.71	158	229.17
2019	487	79.70	27.92	424	168.35
2020	721	48.05	47.31	393	-7.31



**Figure 1** Patient care process complaints forecast plot for GSCH over the next 12 months using the ARIMA model with 95% and 99% confidence interval for dark and light blue colors, respectively.



**Figure 2** Non-patient care process complaints forecast plot for GSCH over the next 12 months using the ARIMA model with 95% and 99% confidence interval for dark and light blue colors, respectively.

from the patient gender ratio of 1:1.04 of the hospital. The two departments received the most complaints were the clinical department (36.94%, n=1006) and hospital logistics department (32.06%, n=873).

Table 3 summarizes the total number of complaints made under each category in two time periods 2017–2018 vs 2019–2020. The proportion of the complaints for each category of the HCAT or non-HCAT complaints were also included. The changes in these two time periods for each category were also analyzed by partitions of chi-square d method and included in the table.

There has been consist increase in calls in all three HCAT domains ( $\chi^2=15.282$ ,  $P<0.001$ ) and non-HCAT data ( $\chi^2=40.066$ ,  $P<0.001$ ). Amongst all the complaints related to patient care process, the proportion of complaints concerning management problems increased from 47.73% in 2017–2018 to 58.50% in 2019–2020 ( $\alpha'=0.0125$ ,

**Table 3** Types of Complaints Based on HCAT Classification

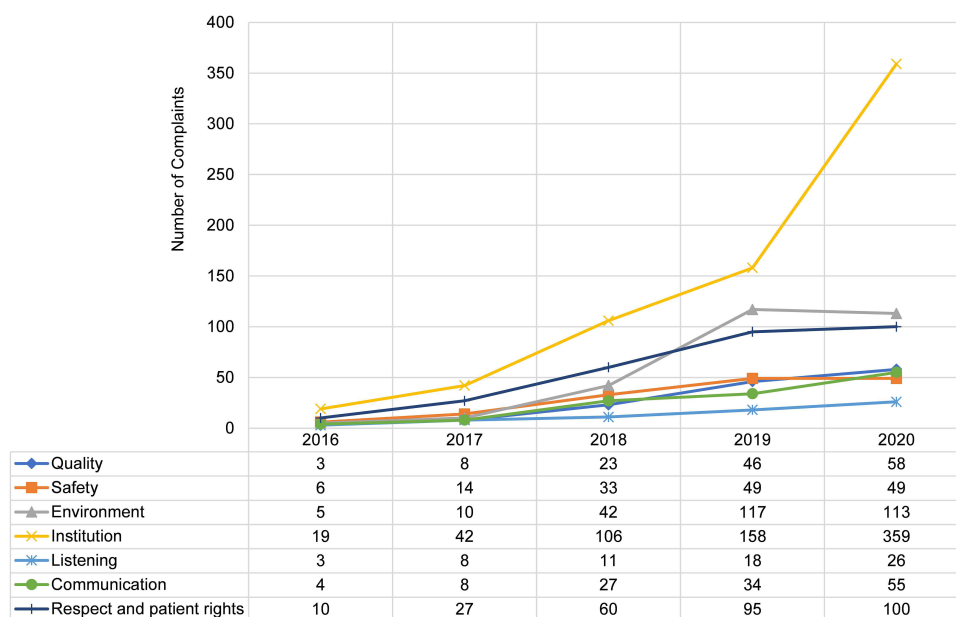
Types		2017–2018		2019–2020		Changes Between Two Periods	
		No.	Percent <sup>a</sup>	No.	Percent <sup>a</sup>	$\chi^2$	P
HCAT	Clinical problems	78	18.62	202	15.82	0.347	0.592
	Management problems	200	47.73	747	58.50	14.823	<0.001*
	Relationship problems	141	33.65	328	25.69	10.008	0.002*
Non-HCAT	Security services	4	1.94	104	12.73	20.276	<0.001**
	Parking services	103	50.00	481	58.87	5.288	0.023
	Fee and charges	55	26.70	128	15.67	13.631	<0.001**
	Others	44	21.36	104	12.73	9.901	0.003**

**Notes:** <sup>a</sup>Proportion of the complaints received in the same categories HCAT or non-HCAT. \*According the adjusted  $\alpha=0.0125$ , P-value was statistically significant. \*\*According the adjusted  $\alpha=0.01$ , P-value was statistically significant.

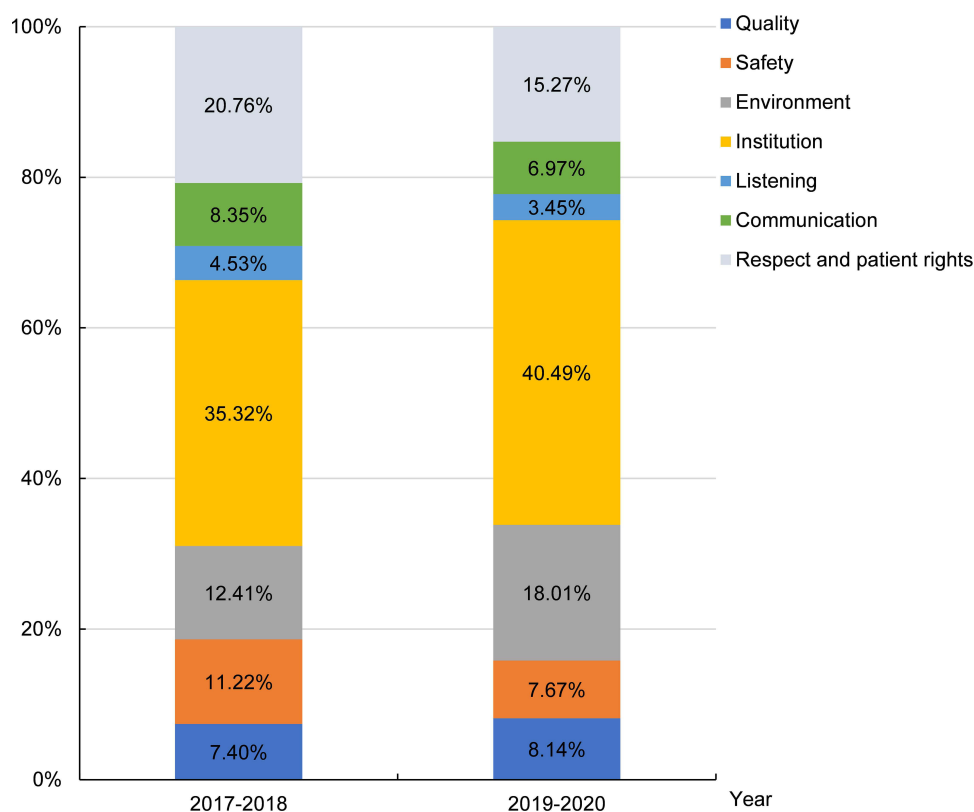
$P<0.001$ ), whilst the proportion of relationship problems decreased from 33.65% to 25.69% ( $\alpha'=0.0125$ ,  $P=0.002$ ). The proportion of the complaint concerning security services increased from 1.94% in 2017–2018 to 12.73% in 2019–2020 ( $\alpha'=0.01$ ,  $P<0.001$ ), and fee and charges from 26.70% in 2017–2018 to 15.67% in 2019–2020 ( $\alpha'=0.01$ ,  $P<0.001$ ) were statistically significant. The proportion of car-park-related complaints also continued to increase (50.00% vs 58.87%). These changes were consistent with the adjustment of the parking fee charges and parking time limit at the hospital car park, and the introduction of visitation restriction since the COVID-19 outbreak.

Based on the HCAT complaint classification, Figure 3 provides a visual trend in the changing number of complaints received for each category between 2016 and 2020. Figure 4 shows the proportion of different complaint subcategories in the two periods of 2017 and 2018 vs 2019 and 2020.

Institution issues received the most complaints with consistent annual increase, mainly about the unexpected cancellation and rescheduling of appointments (eg, “Do physical examination in the health examination center of the

**Figure 3** The changing number of complaints received for each category between 2016 and 2020.





**Figure 4** Proportion of different complaint subcategories in the two two-year periods.

hospital, and be informed that the examination doctor leaves work and needs to come for physical examination the next day...”), and being declined an appointment (eg, “My brother is treated in the emergency intensive care unit of the hospital. He is in stable condition and can be transferred to the immunology department. However, the Director of the immunology department said that the beds in the immunology department were full and did not accept patients, and asked us to contact other hospitals for transfer...”). Complaints of “environment” issues continued to increase, exceeding “respect and patient rights” in 2019 and 2020, after “institution” issues. (Figure 3). A significant increase in environment-related and institution-related complaints were recorded in the 2019–2020 two-year period after the hospital introduced a series of quality improvement initiatives in late 2018 as mentioned in the introduction. This contrasts with the slight increase in the complaints concerning quality problems and the decrease concerning problems in the remaining other subcategories (Figure 4).

Table 4 details types and gender of the callers who made the patient care process-related complaints (HCAT data) and the three key departments and three key types of hospital staff that the complaints were concerned about. Close to 50% of the patient care process related complaints were made against specific staff, in particular doctors (55.87% of all complaints against staff), nursing staff (19.57%), and medical technicians (10.32%).

Figure 5 shows proportion of annual patient care process related complaints against three types of hospital personnel between 2016 and 2020 with doctors receiving more than half of the complaints.

Using the HCAT data, Figure 6 and Figure 7 show the proportion of complaints in three different severity levels: low, medium and high and six categories of harm: none-minor (combining three categories of none, minimal and minor), moderate, major and catastrophic in mosaic plots and results of Pearson’s chi-squared test of independence.

Table 5 provides a comparison on the number and proportion of the level of harm associating with the HCAT data between two two-year periods: 2017–2018 and 2019–2020 under three HCAT categories.



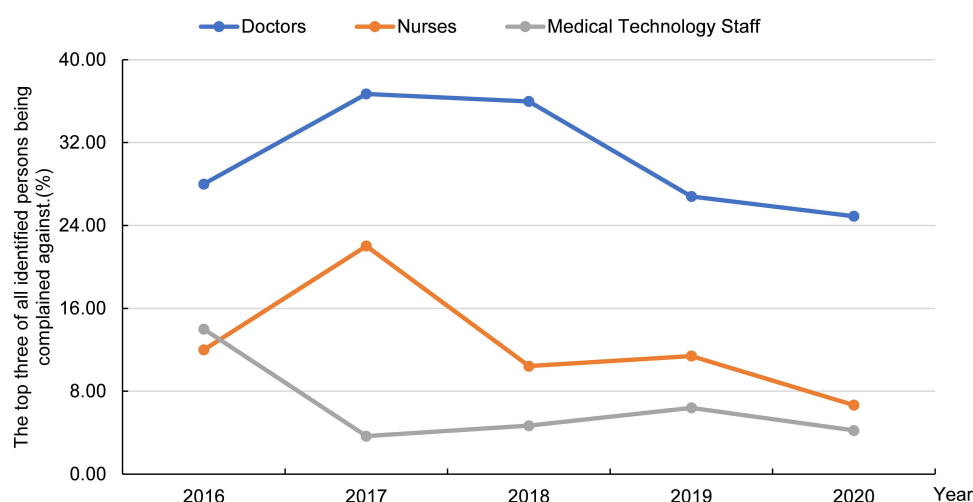
**Table 4** Characteristics and Focus of the Complaints

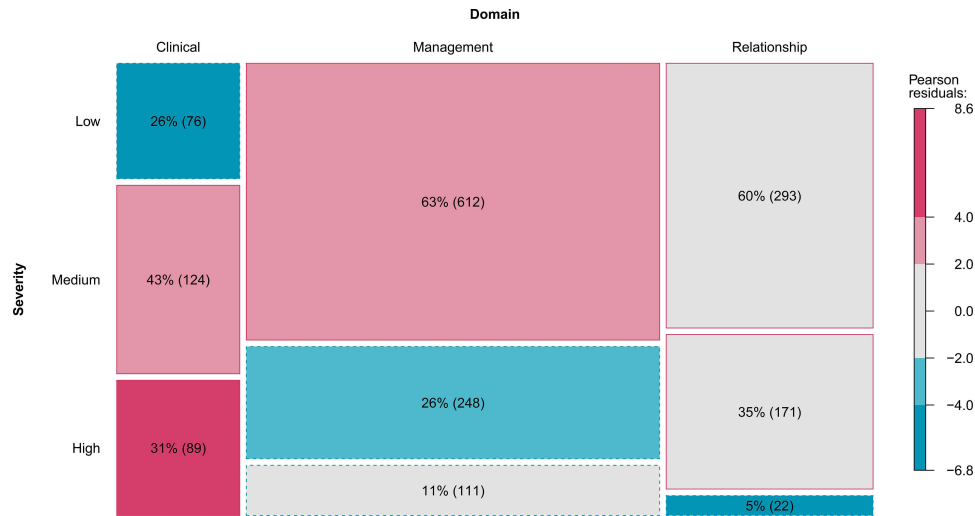
Types		Number	Percent
Relationship between complainers and patients	Patient themselves	606	37.18
	Patients' parents or children	351	21.53
	Other family members	318	19.51
	None family members	355	21.78
Gender of the people of made the complaint	Male	796	48.83
	Female	670	41.10
	Unrecorded or anonymous	164	10.06
Department of concerns	Clinical departments	961	57.72
	Medical technology departments	229	13.75
	Other departments and services	475	28.53
Staff of concerns	Doctors	471	55.87
	Nursing staff	165	19.57
	Medical technicians	87	10.32

## Discussion

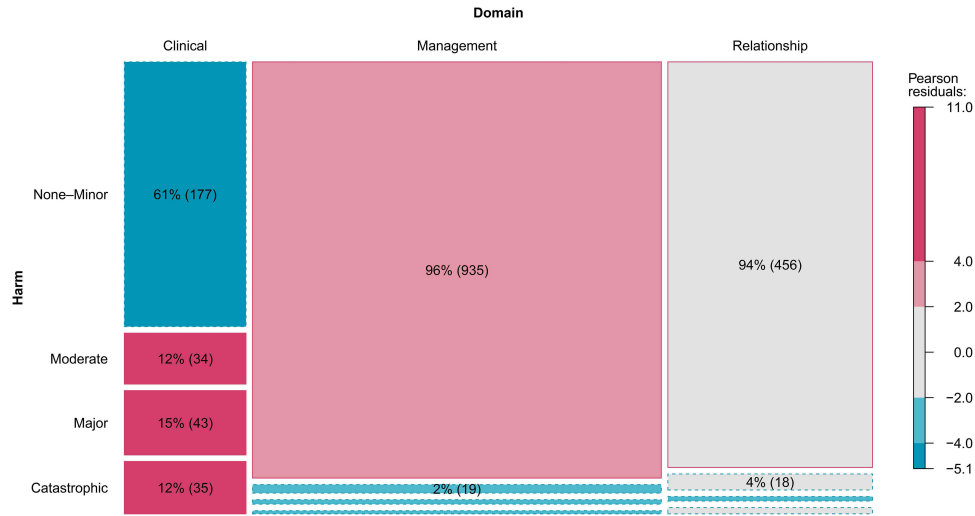
### Efforts in Encouraging the Access of Patient Feedback Hotline

Patient feedback, negative or positive, provides important forms of evidence on service quality which can be used by health-care organizations in preventing and reducing medical errors, adverse events, hence reducing patient disputes and medical malpractice claims.<sup>28,29</sup> Therefore, efforts in creating effective feedback system and encouraging the provision of feedback by patients and their families can ultimately contribute to service quality improvement.<sup>30</sup> The five-year data collected from a feedback hotline on a major tertiary general university-affiliated hospital in China confirmed a significant annual increase in the number of complaints received that are directly or indirectly related to the patient care process, demonstrating the increasing confidence of the general public in the integrity of the government owned and operated service and related processes. This is a particularly important step toward addressing the widespread concerns of hospital service quality, increasing medical disputes, and tense doctor–patient relationships in China.<sup>31</sup> The increasing

**Figure 5** Proportion of complaints against staff.



**Figure 6** Three types patient care process related complaints and severity.<sup>a</sup>  
**Notes:** <sup>a</sup>Rectangular area indicates the frequency of complaints in each domain with different severity. The number indicates the complaints percentage of rectangular area in the same column and the frequency in brackets. Solid rectangular area boundaries correspond to more observations than expected and fewer dotted lines. The absolute Pearson's chi-squared test residual value of gray is <2 ( $P>0.05$ ), light color is 2–4 ( $P<0.05$ ), and dark color is >4 ( $P<0.0001$ ).



**Figure 7** Three types patient care process related complaints and harm.<sup>a</sup>  
**Notes:** <sup>a</sup>Rectangular area indicates the frequency of complaints in each domain with different harm. The number indicates the complaints percentage of rectangular area in the same column and the frequency in brackets. Solid rectangular area boundaries correspond to more observations than expected and fewer dotted lines. The absolute Pearson's chi-squared test residual value of gray is <2 ( $P>0.05$ ), light color is 2–4 ( $P<0.05$ ), and dark color is >4 ( $P<0.0001$ ).

trend of accessing the hotline also proves that the government's efforts in encouraging patient feedback have been effective and the important roles that government should play in hospital service quality and safety improvement. Adopting a unified process with clear operational guideline, operated by well-trained hotline staff with a professional and nonjudgmental manner, providing fast referral to hospitals for actions and timely update to callers were the key to such success. Patient feedback can be obtained via many means, but fundamentally, a good feedback system should provide a clear and easy to follow process allowing actions to be taken in a timely manner.<sup>32</sup>

Learnings from the experience of the GSCH platform demonstrated that the success of a public feedback system should have the following key elements as illustrated in Figure 8.

It starts with a clear purpose – collecting public views to guide service improvement. Information collected should be used to guide improvement in the system and organization level rather than laying the blame on individuals. A no-blame

**Table 5** Level of Harm vs Patient Care Processes Related Complaints in Three Categories in two Periods

Types	2017–2018		2019–2020		Changes in Proportion Between two Periods	
	No.	Percent <sup>a</sup>	No.	Percent <sup>a</sup>	$\chi^2$	P
Clinical problems						
Moderate	11	14.10	21	10.40	5.57	0.062
Major	18	23.08	25	12.38		
Catastrophic	6	7.69	29	14.36		
Management problems						
Moderate	8	4.00	10	1.34	3.441	0.188
Major	1	0.50	9	1.20		
Catastrophic	2	1.00	5	0.67		
Relationship problems						
Moderate	11	7.80	7	2.13	0.838	0.872
Major	3	2.13	2	0.61		
Catastrophic	3	2.13	4	1.22		

**Notes:** <sup>a</sup>Proportion of complaint types in three different levels of harm categories.

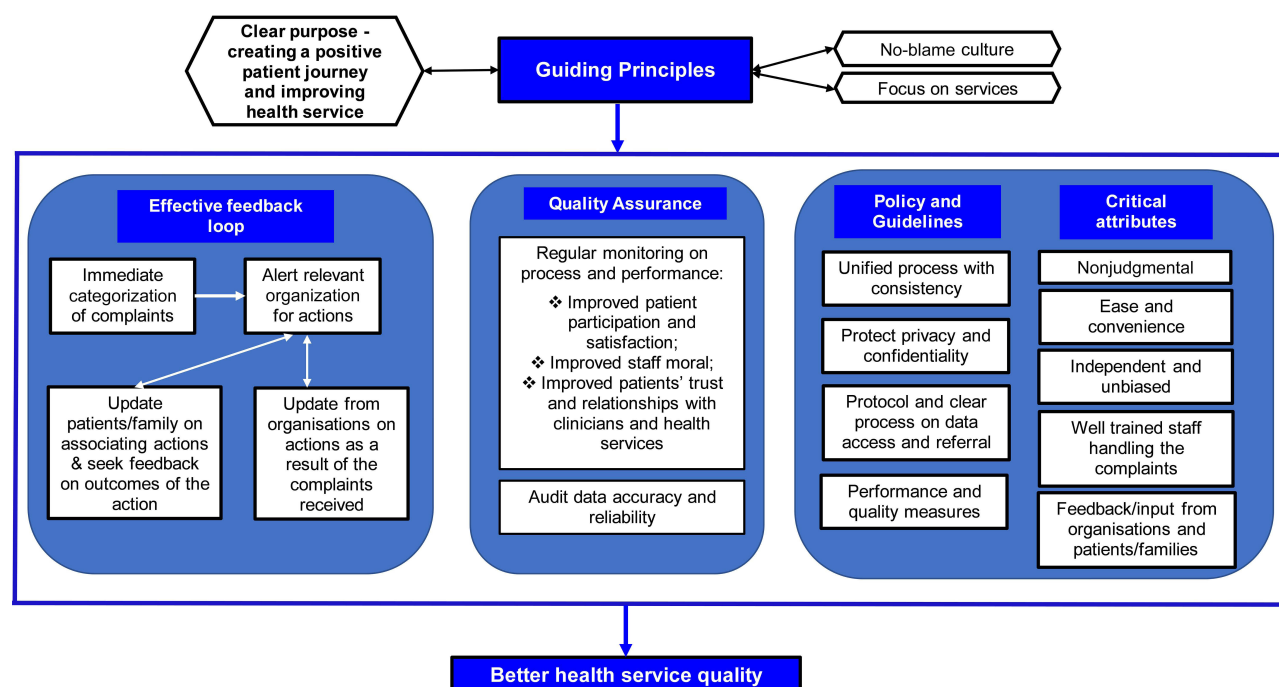
culture not only enables a meaningful and effective feedback process, but also improves staff morale and clinician–patient relationships.<sup>33</sup> A clear feedback loop and having well-trained staff in managing the feedback system are also critical. The success in the GSCH hotline also confirms the importance of two-way feedback system – those who made the calls receiving feedback on actions taken in addressing their concerns in a timely manner. Making patients and their families feel that their feedback is valued and can lead to service improvement is a key motivator for meaningful and genuine feedback to be provided.<sup>33</sup> Important factors also include ease of and convenient access, interactive support and scientific implementation principles.<sup>34</sup>

## The Value of Government Led Feedback System

Patient feedback provided during the diagnostic and treatment process is often spontaneous and influenced by one's own emotions which may be perceived as biased against clinicians and health-care organizations.<sup>35</sup> In contrast, patients may be reluctant to provide feedback out of fear of unfavorable “treatment” and undesirable consequences.<sup>36</sup> The existing internal feedback processes in hospitals, commonly known as patient satisfaction survey during the patient's stay and upon discharge are not effective in addressing these challenges. Therefore, a confidential and unified feedback system independent of the hospitals/health services perceived as nonjudgmental, transparent and fair such as GSCH will maximize the contribution from patients and families in sharing their experience, thoughts and suggestions. The success of GSCH further confirmed the efficiency of government's efforts in vigorously integrating broad range of nonemergency hotlines into one single hotline and acting as a third-party “operator” in navigating a caller's feedback loop. This has successfully ensured that feedbacks are addressed and acted upon by the relevant parties in a timely manner. Again, the rapidly growing patient feedback data confirms that the GSCH platform has effectively encouraged patients to express their needs, increased patients' trust, and successfully engaged patients' and families' participation in service improvement.

As mentioned in the introduction, many complaints against hospitals and clinicians in China were the results of mistrust which could have been prevented when effective dialogues are encouraged and communication channels are provided.<sup>37</sup> By providing a nonjudgmental, transparent and confidential system such as GSCH to patients and families allowing them to

### A meaningful public patient feedback system



**Figure 8** Framework of a successful public feedback system.

express their concerns to well-trained operating staff, may ultimately develop trust and reduce frustration, hence reducing the number of preventable disputes and malpractice claims and violence against clinicians. However, it effectively demonstrates to the public the system level efforts in improving hospitals/health services processes and the commitment from both government and health-care organizations in creating more positive patient experience and providing services that are safe and of high quality. Developing patients' trust in health services relies on all level of efforts.

## Creating Better Patient Experience and Improving Service Quality

The five-year GSCH data confirms the ability in using patient feedback to confirm service quality and effectiveness of service improvement strategies. This study shows a decrease in the proportion of complaints regarding clinical and relationship issues in the two-year period of 2019–2020 in comparison with 2017–2018. The decrease coincides with the various initiatives implemented by the hospital in streamlining service process and service quality improvement since 2018. It confirms the reliability of patient complaint data collected via GSCH and that efforts in improving patient care processes can lead to a better patient experience and higher service quality.<sup>38</sup> Conversely, the increase of proportion of complaints concerning management problems indicates that the hospital service improvement strategies have not been effective in addressing management deficiency such as facilities, clinical equipment, staffing level, waiting times, and access of care. However, such increase may be partially attributed to the COVID-19 pandemic when sudden increase of service demands, change of service delivery model and routine, deferring and restricting specific treatment and services, and modifying clinical pathways were witnessed.<sup>39</sup> Similar to lessons learnt globally, hospitals and health services need to continue their efforts in developing their surge capacity and crisis management strategies.<sup>40</sup>

## Improving Patient Safety and Systemic Improvements

A comparison of the level of harm associating with patient care process related complaints between 2017–2018 and 2019–2020 revealed that there is no decrease in the proportion of patient care process-related complaints that are in the major and catastrophic level. Although proportion of patient harm at a catastrophic level during the two two-year periods are not significantly higher than

**Table 6** International Studies on Patient Care Process Related Complaints with Harm in Catastrophic Level

Author(s) and Year of Study	Country and Region	Data Source	Percentage of Catastrophic Harm
Alex Gillespie et al (From April 1, 2011 to March 31, 2012) <sup>5</sup>	England	A number of 1,110 health-care complaints from across England were randomly sampled.	8%
Emily O'Dowd et al (2017–2019) <sup>26</sup>	Ireland	Irish Health Service Executive and Irish medical indemnity company.	7%
Lars Morsø et al (2013–2017) <sup>41</sup>	Denmark	Health-care compensation claims in the country from The Danish Patient Compensation Association.	2.9%
Jih-Shuin Jerng et al (2008–2016) <sup>23</sup>	Taiwan, China	University-affiliated medical center (ICUs/general wards).	1.8%/1.1%
Emma Wallace et al (2011–2016) <sup>25</sup>	Dublin, Ireland	An out-of-hours service provider in Northdoc.	0%

the results from international studies on patient complaints using the same HCAT tool as detailed in Table 6, it is alarming that more than 14% of all clinical problems are causing patient harm at a catastrophic level.

Despite efforts in improving the quality and safety of patient care, patients are still receiving services from public hospitals that may cause them harm. The dissatisfaction and negative experience of hospital services are still vastly related to clinicians involving doctors and nurses. This reinforces that significant efforts are required both from government and hospitals in improving the relationship between clinicians and patients.<sup>42</sup> Such efforts may include further developing the professional identify of clinicians, improving communications between clinicians and patients,<sup>2,43</sup> and developing transparency and a no-blame culture further encouraging feedbacks from both hospital staff, patients and their families.<sup>44</sup> To enable this, the review of the process of responding to and resolving complaints and addressing identified medical errors and oversights is necessary to ensure that hospitals are taking responsibilities in not only protecting their patients, but also their staff. In addition, effective clinical governance should be developed to encourage all levels of staff including senior management sharing the responsibilities in ensuring high quality and safe services are provided.<sup>45</sup>

Inviting patient feedback on service quality is important, so is involving patient and families in the design of service improvement strategies. The significant increase in the complaints in relation to institutional services and processes indicate that the hospital may have failed to consider patients' preferences and difficulties encountered during the process of receiving care. Therefore, in order to improve the relevance of service improvement initiatives to overall patient experience and service quality, before implementing service improvement initiatives, hospitals should develop a process allowing patient's views to be sought and considered. However, this may challenge the traditional centralized decision-making and top-down leadership approach adopted in the Chinese public system.<sup>46</sup> Therefore, the patient feedback hotline has become a major channel to informing improvement of patient care process with a patient-centered approach. The continuation of using the hotline can be seen as a means to monitor hospital service quality and predict the benefits of quality improvement initiatives. However, process should also be introduced to specifically seek feedback on outcome and impact of service improvement initiatives from both patient and service providers' perspective. Research on the motivation and satisfaction of the people who provide feedback via the hotline will inform the improvement of the effectiveness and efficiency of online feedback services.

## Conclusion

The analysis of the five-year complaint data collected via the GSCH platform in China provides valuable insights into one of the effective means for health-care organizations in seeking patient feedback to guide the improvement of the overall patient experience and the quality of services. It confirms the advantages of having a system that is

nonjudgmental and transparent and that protects confidentiality in encouraging patient feedback. It reinforces how health services can utilize patient feedback to monitor the performance of their staff and services which may guide service improvement and the creation of a positive patient journey. The findings from the success in GSCH provide useful guidance in developing an effective and comprehensive feedback system in other health-care context. The study has proven the value of patient participation and value for health service providers and their staff in actively seeking and considering patient feedback for the purposes of improving patient care processes.

## Abbreviations

GSCH, the “12345” Government Service Convenience Hotline; HCAT, healthcare complaint analysis tool.

## Acknowledgments

The authors would like to thank Dr Fang Tang, Center for Big Data Research in Health and Medicine, The First Affiliated Hospital of Shandong First Medical University & Shandong Provincial Qianfoshan Hospital, and Dr Lumin Xing, Information Center, The First Affiliated Hospital of Shandong First Medical University & Shandong Provincial Qianfoshan Hospital, for their kind assistance in the access of relevant administrative data and support on this project. The authors also acknowledge the contribution made by Professor Yongli Zhou from Shandong University of Traditional Chinese Medicine in assisting result interpretation and providing helpful comments on earlier drafts of the manuscript.

## Author Contributions

All authors made a significant contribution to the work reported, whether that is in the conception, study design, execution, acquisition of data, analysis and interpretation. SH and ZL were responsible for drafting the majority of the manuscript with contribution from MX and JL in developing and revising some of the sections. All authors critically reviewed the article and gave final approval of the version to be published. All authors have agreed on the *Journal of Patient Preference and Adherence* to which the article has been submitted; and agree to be accountable for all aspects of the work.

## Funding

This work was supported by Social Science Planning and Research Project of Shandong Province (Grant No. 16BGLJ01).

## Disclosure

The authors report no conflicts of interest in this work.

## References

1. Barry MJ, Edgman-Levitan S. Shared decision making — the pinnacle of patient-centered care. *N Engl J Med*. 2012;366(9):780–781. doi:10.1056/NEJMp1109283
2. Liang Z, Xu M, Liu G, et al. Patient-centred care and patient autonomy: doctors' views in Chinese hospitals. *BMC Med Ethics*. 2022;23(1):38. doi:10.1186/s12910-022-00777-w
3. McCabe C. Nurse-patient communication: an exploration of patients' experiences. *J Clin Nurs*. 2004;13(1):41–49. doi:10.1111/j.1365-2702.2004.00817.x
4. Langer T, Martinez W, Browning DM, et al. Patients and families as teachers: a mixed methods assessment of a collaborative learning model for medical error disclosure and prevention. *BMJ Qual Saf*. 2016;25(8):615–625. doi:10.1136/bmjqs-2015-004292
5. Gillespie A, Reader TW. Patient-centered insights: using health care complaints to reveal hot spots and blind spots in quality and safety. *Milbank Q*. 2018;96(3):530–567. doi:10.1111/1468-0009.12338
6. Nowotny BM, Davies-Tuck M, Scott B, et al. Preventing critical failure. Can routinely collected data be repurposed to predict avoidable patient harm? A quantitative descriptive study. *BMJ Qual Saf*. 2021;30(3):186–194. doi:10.1136/bmjqs-2019-010141
7. Murali NS, Deao CE. Patient engagement. *Prim Care Clin off Pract*. 2019;46(4):539–547. doi:10.1016/j.pop.2019.07.007
8. Lawton R, O'Hara JK, Sheard L, et al. Can patient involvement improve patient safety? A cluster randomised control trial of the Patient Reporting and Action for a Safe Environment (PRASE) intervention. *BMJ Qual Saf*. 2017;26(8):622–631. doi:10.1136/bmjqs-2016-005570
9. Giardina TD, Korukonda S, Shahid U, et al. Use of patient complaints to identify diagnosis-related safety concerns: a mixed-method evaluation. *BMJ Qual Saf*. 2021;30(12):996–1001. doi:10.1136/bmjqs-2020-011593
10. Foster S. Understanding complaints. *Br J Nurs*. 2020;29(4):257. doi:10.12968/bjon.2020.29.4.257
11. Carman KL, Dardess P, Maurer M, et al. Patient and family engagement: a framework for understanding the elements and developing interventions and policies. *Health Aff*. 2013;32(2):223–231. doi:10.1377/hlthaff.2012.1133



12. Rosiek A, Rosiek-Kryszevska A, Leksowski Ł, et al. The employee's productivity in the health care sector in Poland and their impact on the treatment process of patients undergoing elective laparoscopic cholecystectomy. *Patient Prefer Adherence*. 2016;10:2459–2469. doi:10.2147/PPA.S119348
13. Mathie E, Smeeton N, Munday D, et al. The role of patient and public involvement leads in facilitating feedback: “invisible work.”. *Res Involv Engagem*. 2020;6(1):40. doi:10.1186/s40900-020-00209-2
14. Medlock A. The importance of supporting NHS staff and patients through the complaints process. *BMJ*. 2019;364:l650. doi:10.1136/bmj.l650
15. Centers for Medicare & Medicaid Services. Hospital CAHPS (HCAHPS). Baltimore; 2021. Available from: <https://www.cms.gov/Research-Statistics-Data-and-Systems/Research/CAHPS/HCAHPS1>. Accessed November 13, 2022.
16. Vanderbilt Center for Patient and Professional Advocacy. The patient advocacy reporting system® (pars®) program. Nashville; 2022. Available from: <https://www.vumc.org/patient-professional-advocacy/vumc-cppa-home>. Accessed November 13, 2022.
17. Nowotny BM, Loh E, Lorenz K, et al. Sharing the pain: lessons from missed opportunities for healthcare improvement from patient complaints and litigation in the Australian health system. *Aust Health Rev*. 2019;43(4):382–391. doi:10.1071/AH17266
18. Baines R, Zahra D, Bryce M, et al. Is collecting patient feedback “a futile exercise” in the context of recertification? *Acad Psychiatry*. 2019;43(6):570–576. doi:10.1007/s40596-019-01088-w
19. van Dael J, Reader TW, Gillespie A, et al. Learning from complaints in healthcare: a realist review of academic literature, policy evidence and front-line insights. *BMJ Qual Saf*. 2020;29(8):684–695. doi:10.1136/bmjqs-2019-009704
20. de Vos MS, Hamming JF, Marang-van de Mheen PJ. The problem with using patient complaints for improvement. *BMJ Qual Saf*. 2018;27(9):758–762. doi:10.1136/bmjqs-2017-007463
21. Gillespie A, Reader TW. The healthcare complaints analysis tool: development and reliability testing of a method for service monitoring and organisational learning. *BMJ Qual Saf*. 2016;25(12):937–946. doi:10.1136/bmjqs-2015-004596
22. Bogh SB, Kerring JH, Jakobsen KP, et al. Healthcare complaints analysis tool: reliability testing on a sample of Danish patient compensation claims. *BMJ Open*. 2019;9(11):e033638. doi:10.1136/bmjopen-2019-033638
23. Jerng JS, Huang SF, Yu HY, et al. Comparison of complaints to the intensive care units and those to the general wards: an analysis using the healthcare complaint analysis tool in an academic medical center in Taiwan. *Crit Care*. 2018;22(1):335. doi:10.1186/s13054-018-2271-y
24. Morsø L, Walløe S, Birkeland S, et al. Quantification of complaint and compensation cases by introducing a Danish translated and cross-cultural adapted edition of the healthcare complaints analysis tool. *Risk Manag Healthc Policy*. 2021;14:1319–1326. doi:10.2147/RMHP.S290111
25. Wallace E, Cronin S, Murphy N, et al. Characterising patient complaints in out-of-hours general practice: a retrospective cohort study in Ireland. *Br J Gen Pract*. 2018;68(677):e860–e868. doi:10.3399/bjgp18X699965
26. O'Dowd E, Lydon S, Lambe K, et al. Identifying hot spots for harm and blind spots across the care pathway from patient complaints about general practice. *Fam Pract*. 2022;39(4):579–585. doi:10.1093/fampra/cmab109
27. The State Council. Guiding opinions of the general office of the state council on further optimizing the local government service convenience hotline. Beijing; 2020. Available from: [http://www.gov.cn/gongbao/content/2021/content\\_5581062.htm](http://www.gov.cn/gongbao/content/2021/content_5581062.htm). Accessed November 13, 2022.
28. Añel-Rodríguez RM, Cambero-Serrano MI, Irurzun-Zuazabal E. Análisis de las reclamaciones de pacientes en Atención Primaria: una oportunidad para mejorar la seguridad clínica [Analysis of patient complaints in Primary Care: An opportunity to improve clinical safety]. *Rev Calid Asist*. 2015;30(5):220–225. Spanish. doi:10.1016/j.cali.2015.04.007
29. Stimson CJ, Pichert JW, Moore IN, et al. Medical malpractice claims risk in urology: an empirical analysis of patient complaint data. *J Urol*. 2010;183(5):1971–1976. doi:10.1016/j.juro.2010.01.027
30. Kumah E, Osei-Kesse F, Anaba C. Understanding and using patient experience feedback to improve health care quality: systematic review and framework development. *J Patient Centered Res Rev*. 2017;4(1):24–31. doi:10.17294/2330-0698.1416
31. Gerhards H, Jongsma K, Schickltanz S. The relevance of different trust models for representation in patient organizations: conceptual considerations. *BMC Health Serv Res*. 2017;17(1):474. doi:10.1186/s12913-017-2368-z
32. Reed P, Conrad DA, Hernandez SE, et al. Innovation in patient-centered care: lessons from a qualitative study of innovative health care organizations in Washington State. *BMC Fam Pract*. 2012;13(1):120. doi:10.1186/1471-2296-13-120
33. Cooper J, Edwards A, Williams H, et al. Nature of blame in patient safety incident reports: mixed methods analysis of a national database. *Ann Fam Med*. 2017;15(5):455–461. doi:10.1370/afm.2123
34. Lyles CR, Nelson EC, Frampton S, et al. Using electronic health record portals to improve patient engagement: research priorities and best practices. *Ann Intern Med*. 2020;172(11 Suppl):S123–S129. doi:10.7326/M19-0876
35. McCreaddie M, Benwell B, Gritti A. Traumatic journeys; understanding the rhetoric of patients' complaints. *BMC Health Serv Res*. 2018;18(1):551. doi:10.1186/s12913-018-3339-8
36. Locock L, Skea Z, Alexander G, et al. Anonymity, veracity and power in online patient feedback: a quantitative and qualitative analysis of staff responses to patient comments on the ‘Care Opinion’ platform in Scotland. *Digit Health*. 2020;6:2055207619899520. doi:10.1177/2055207619899520
37. Liu PL, Jiang S. Patient-centered communication mediates the relationship between health information acquisition and patient trust in physicians: a five-year comparison in China. *Health Commun*. 2021;36(2):207–216. doi:10.1080/10410236.2019.1673948
38. Quaglietta J, Popovich K. Experience of Care – furthering the Patient Experience Agenda. *Healthc Pap*. 2017;17(2):50–55. doi:10.12927/hepap.2017.25409
39. World Health Organization. *Coronavirus Disease 2019 (COVID-19): Situation Report*. Geneva: World Health Organization; 2020.
40. Khalil H, Liang Z, Karimi L, et al. Guidance to implementing evidence-based initiatives to manage pandemics in healthcare services: a discussion paper. *JBI Evid Implement*. 2020;18(4):401–407. doi:10.1097/XEB.0000000000000256
41. Morsø L, Birkeland S, Walløe S, Gudex C, Brabrand M, Mikkelsen K L and Bogh S Bie. (2022). Compensation Claims in Danish Emergency Care: Identifying Hot Spots and Blind Spots in the Quality of Care. *The Joint Commission Journal on Quality and Patient Safety*, 48(5), 271–279. doi:10.1016/j.jcjq.2022.01.010
42. Chen G, Li C. Restoring doctor-patient trust to curb violence against doctors. *J Multidiscip Healthc*. 2022;15:2091–2095. doi:10.2147/JMDH.S383094
43. Liang Z, Xu M, Liu G, et al. Doctors in Chinese public hospitals: demonstration of their professional identities. *BMC Med Educ*. 2020;20(1):501. doi:10.1186/s12909-020-02339-3
44. Runciman WB, Merry AF, Tito F. Error, blame, and the law in health care—an antipodean perspective. *Ann Intern Med*. 2003;138(12):974–979. doi:10.7326/0003-4819-138-12-200306170-00009



45. Brown A. Communication and leadership in healthcare quality governance: findings from comparative case studies of eight public hospitals in Australia. *J Health Organ Manag.* 2020;34(2):144–161. doi:10.1108/JHOM-07-2019-0194
46. Gao J, Zhang P. China's public health policies in response to COVID-19: from an "authoritarian" perspective. *Front Public Health.* 2021;9:756677. doi:10.3389/fpubh.2021.756677

### Patient Preference and Adherence

Dovepress

### Publish your work in this journal

Patient Preference and Adherence is an international, peer-reviewed, open access journal that focusing on the growing importance of patient preference and adherence throughout the therapeutic continuum. Patient satisfaction, acceptability, quality of life, compliance, persistence and their role in developing new therapeutic modalities and compounds to optimize clinical outcomes for existing disease states are major areas of interest for the journal. This journal has been accepted for indexing on PubMed Central. The manuscript management system is completely online and includes a very quick and fair peer-review system, which is all easy to use. Visit <http://www.dovepress.com/testimonials.php> to read real quotes from published authors.

Submit your manuscript here: <https://www.dovepress.com/patient-preference-and-adherence-journal>