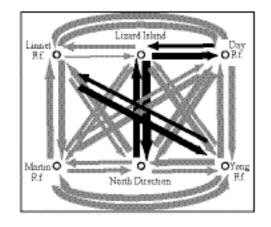
Appendix 1

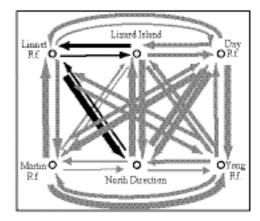
Reciprocal migration rates $(4N_eM)$ among reefs in the northern, central and southern regions estimated for the microsatellites reduced by 1/3 and 1/6. The thickness of the arrows indicate the migration rates and the colour indicates statistical difference between reciprocal migration rates (black = 95% confidence intervals of estimates did not overlap; grey = 95% confidence intervals of estimates overlapped).

Reduced 1/3

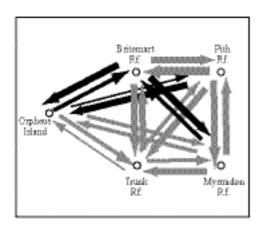
Reduced 1/6

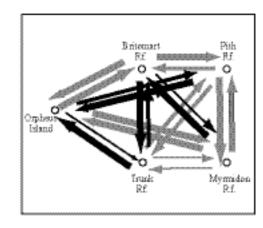
Northern Region





Central Region





Southern Region

