JAMES DUNLOP'S HISTORICAL CATALOGUE OF SOUTHERN NEBULAE AND CLUSTERS

Glen Cozens, Andrew Walsh and Wayne Orchiston

Centre for Astronomy, James Cook University, Townsville, Queensland 4811, Australia. E-mails: cozens3@yahoo.com; Andrew.Walsh@jcu.edu.au; Wayne.Orchiston@jcu.edu.au

Abstract: In 1826 James Dunlop compiled the second ever catalogue of southern star clusters, nebulae and galaxies from Parramatta (NSW, Australia) using a 23-cm reflecting telescope. Initially acclaimed, the catalogue and author were later criticised and condemned by others—including Sir John Herschel—and both the catalogue and author are now largely unknown. The criticism of the catalogue centred on the large number of fictitious or 'missing' objects, yet detailed analysis reveals the remarkable completeness of the catalogue, despite its inherent errors. We believe that James Dunlop was an important early Australian astronomer, and his catalogue should be esteemed as the southern equivalent of Messier's famous northern catalogue.

Keywords: James Dunlop, southern sky catalogue, clusters, nebulae, galaxies

1 INTRODUCTION

The first southern catalogue of clusters and nebulae was produced by the Frenchman, Nicolas Louis de Lacaille (1713–1762), from Cape Town in 1751-1752 with a tiny half-inch aperture (1.3-cm) refractor (see Lacaille, 1755). The second catalogue was compiled by James Dunlop (1828), who observed from Sydney in 1826 with a nine-inch aperture (23-cm) speculum-mirror reflector. Sir John Herschel, who observed firstly from London between 1825 and 1833, and then from Cape Town between 1834 and 1838, made the third catalogue of southern clusters and nebulae, using an 18.5-inch aperture (47-cm) speculum-mirror reflector (see Herschel, 1847).

Prior to 1654, Giovanni Battista Hodierna (1597-1660), observing from Sicily, catalogued 11 NGC objects (Hodierna, 1654). Charles Messier (1730-1817) and Pierre Méchain (1744-1804) later compiled their famous catalogue of 109 bright clusters and nebulae from Paris, between 1758 and 1782 (e.g. see Messier, 1781; Méchain, 1783). Together they found 66 new NGC objects. Messier used many telescopes, including a 7.5-inch aperture (19-cm) speculum-mirror reflector. Sir William Herschel (John's father), with his sister Caroline's help, went on to compile a very large catalogue of more than 2,500 clusters and nebulae, from London, between 1782 and 1802, using an 18.5-inch (47-cm) aperture speculum reflector (Herschel, 1786; 1789; 1802). Thus, by 1802, the sky visible from the northern hemisphere was well catalogued, while the far southern sky was still largely unknown.

As noted above, James Dunlop (Figure 1) compiled the second southern catalogue, which was titled A Catalogue Of Nebulae And Clusters Of Stars In The Southern Hemisphere, Observed At Parramatta In New South Wales. In 1828, after the publication of this catalogue, Dunlop was awarded the Gold Medal of the Astronomical Society of London by the President, Sir John Herschel. Upon awarding the Medal, Herschel praised Dunlop for his zealous, active, industrious and methodical work, and his recognition seemed assured. Instead, this catalogue of 629 objects was largely ignored by later observers for a number of reasons, but primarily because the positions given for the objects were not accurate (with average offsets of

9') and because about half of the listed objects were supposedly 'missing'.

Furthermore, six years later, when Herschel began observing the southern skies from Cape Town, South Africa, he became frustrated by the inaccuracy of Dunlop's positions, and only succeeded in identifying 211 (34%) of the objects in the catalogue. In the introduction to his own catalogue of southern nebulae and clusters, included in his monumental *Results of Astronomical Observations Made During the Years 1834, 5, 6, 7, 8, at the Cape of Good Hope,* Herschel (1847) dismisses Dunlop's catalogue:

I cannot help concluding that, at least in the majority of those cases, a want of sufficient light or defining power in the instrument used by Mr. Dunlop, has been the cause of his setting down objects as nebulae where none really exist.¹





Figure 1: James Dunlop, 1793–1848 (courtesy: http://en. Wikipedia.ord/wiki/James_Dunlop).

Criticism of Dunlop continued during the following years. Herschel's friend, James David Forbes (1849), published a damning article in *The Quarterly Review* that was critical of Dunlop:

If men like [John] Herschel are to spend the best years of their lives in recording for the benefit of a remote posterity the actual state of the heavens ... what a galling discovery to find amongst their own contemporaries men who ... from carelessness and culpable apathy hand down to posterity a mass of errors ... [so] that four hundred objects out of six hundred could not be identified in any manner ... with a telescope seven times more powerful than that stated to have been used.

In this paper we provide brief biographical data about James Dunlop and discuss his reflecting telescope before critically examining his catalogue.





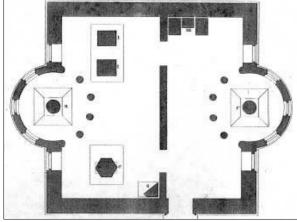


Figure 2: Side elevations and plan view of the Parramatta Observatory (after Richardson, 1835).

2 JAMES DUNLOP

In his biography of James Dunlop, John Service (1890) notes that Dunlop was born in Dalry, Scotland, in 1793. He came from a working-class family and was poorly educated. At age 14 he began work in a thread factory in the neighbouring town of Beith, and it was there that

... his natural aptitude for mechanics was ... developed. During his intervals of leisure he constructed turning lathes, telescopes, and reflectors from such materials as his limited means afforded. The ingenuity he displayed attracted the attention of his employers and fellow workmen, who discerned in him the dawning of a distinguished scientist. (Service, 1890: 69).

While Service can be forgiven for seeing the makings of a 'distinguished scientist' in his illustrious ancestor, what specifically interests us is the reference to the manufacture of telescopes and especially 'reflectors'. In her biography of Dunlop, Salmon (1911: 627) provides further details:

When he was only seventeen years of age, he was constructing lathes and telescopes, and casting reflectors for himself; and in a dark closet of a cellar under one of the factory stairs, he made a telescope four feet long and six or nine inches in aperture. His brother John, a boy of fourteen, helped him to the extent of holding the candle whilst Jamie did the work. When the instrument was completed they took it up to an attic and had a look at "Cock-my-lane" on the Dalrig Hills. His employer, Mr. Faulds, came up to have a look, and was astonished at the wonderful "skyglass."

What this reveals is that as a teenager Dunlop was making successful reflecting telescopes with speculum mirrors, and it was this aptitude and his mechanical skills and training that brought him to the attention of fellow Scot, Sir Thomas Brisbane (1773–1869), who was a dedicated amateur astronomer and maintained a well-equipped private observatory at Largs (Allison-Mow, 2004).

Brisbane was subsequently appointed Governor of New South Wales, and he decided to set up a private observatory in Australia so that he could explore the southern skies (see Saunders, 1990). He also decided to employ Christian Carl Rümker (1788–1862), a German astronomer (Bergman, 1960), to carry out astronomical observations, and James Dunlop to maintain the astronomical instruments

In November 1821 Brisbane, Dunlop and Rümker arrived in Sydney, and they soon began erecting an observatory near Government House. 'Parramatta Observatory', as it was known (Figure 2), was completed in May 1822, and Rümker then began compiling a southern star catalogue while Dunlop assisted him and attended to the instruments.²

Friction soon developed between Brisbane and Rümker, and the untrained Dunlop took over observations for Brisbane's catalogue of southern stars when Rümker left in June 1823. Bergman (1960) notes that tension had also developed between Rümker and Dunlop because Rümker thought that Brisbane favoured Dunlop. Brisbane was also having problems as Governor, and at the end of 1825 he returned to Scotland, leaving Dunlop to continue working on the star catalogue, which he completed in February 1826. In April of that year Dunlop left the Parramatta Observatory, and Rümker resumed working there.

Dunlop moved to a nearby house in Parramatta, where he began observing southern clusters and nebulae. No doubt he had noticed many of these objects while working on the Parramatta star catalogue with a 3.75-inch (9.5-cm) aperture transit instrument, many more than the mere 42 entries in Lacaille's 1755 catalogue of southern clusters and nebulae.

This inspired Dunlop to compile a larger catalogue to supersede Lacaille's catalogue, and for this he used a 9-inch (23-cm) aperture, 9-foot (274-cm) long reflecting telescope with a speculum mirror which he had made. The current whereabouts of this telescope is not known. The clock which Dunlop used to record the times of his observations may have been one of the four clocks brought to Australia by Brisbane (though there is no documentation on this).

Apparently Dunlop had no financial support and no assistant during the seven months he spent on his catalogue. He worked constantly and determinedly, in the end observing and recording a total of 629 clusters and nebulae (Dunlop, 1828; some of these objects are also discussed in Dunlop 1829b). At the same time he also produced a catalogue of 253 double stars (Dunlop, 1829a), observing these on the nights when the Moon was too bright for him to search for clusters and nebulae.

Early in 1827 Dunlop returned to Scotland, where he once again worked for Brisbane, serving as astronomer in his Makerstoun Observatory near Kelso (see Morrison-Low, 2004). His catalogue of clusters and nebulae was reduced during this time, and was published by the Royal Society (of London) in 1828.

Almost ten years to the day after Dunlop first arrived in Australia, he returned to Sydney as "...superintendent of the Government Observatory at Parramatta, with a salary of £300." (Salmon, 1911: 627). Dunlop remained in this post from 1831 until 1847, when a review of the run-down facility led by Captain Phillip Parker King (see Orchiston, 1988) resulted in its closure. Dunlop then retired to his farm near Gosford, N.S.W., and just one year later he was dead. He was buried at the Kincumber Anglican Church.

3 DUNLOP'S TELESCOPE

In compiling his catalogue of southern nebulae and clusters James Dunlop used a telescope he built while maintaining the instruments at the Parramatta Observatory. This telescope had a speculum mirror of 23-cm aperture (d_s) , and we can convert this to the equivalent of a modern aluminium-coated mirror (d_m) in a Newtonian reflector by using the formula

$$d_m = \sqrt{(pr_s \times sr_s \times d_s)/(pr_m \times sr_m)} \tag{1}$$

where pr_s and pr_m are the primary reflectivity of a speculum mirror and a modern mirror, respectively, and sr_s and sr_m are the secondary reflectivity of a speculum mirror and a modern mirror, respectively. Speculum was made with different percentages of copper and tin, and in calculating the equivalent modern telescope a 45% tin speculum was assumed. The composition of the speculum mirror in Dunlop's telescope is not known, but 45% tin speculum tarnished more slowly than other mixes. The calculation also assumes that after six months in a damp atmosphere, speculum has a reflectivity of ~63% (Tolansky and Donaldson, 1947)⁴ and aluminium a reflectivity of 87%. Upon feeding these figures into Equation 1, we obtain the results listed in Table 1. As a general statement, we can say that Dunlop's mirror was equivalent to a modern mirror of about 16.6-cm aperture.

Determining the equivalent modern telescope to Dunlop's telescope is useful because it allows the limiting magnitude of the telescope to be determined, as this information is available for modern telescopes. The limiting apparent visual magnitude for stars for a modern 16.6-cm Newtonian (and for Dunlop's 23-cm telescope) is conservatively 13. Knowing the limiting magnitude of Dunlop's telescope, we can determine the completeness of his catalogue.

In his printed catalogue, Dunlop mentions using powers of 170× in his descriptions of D250 and D290 and he mentions a power of 260× for D389. These eyepieces would be approximately 16 mm and 10.5 mm focal length respectively since his telescope's focal length was 274 cm. In his handwritten notes there is evidence that his 'sweeping' eyepiece had a field of 45'. By comparison, Herschel used a 39 mm focal length eyepiece with a power of 157× and a field of view of 15'.

Dunlop was about 1.73m tall (Service, 1890: 207), so he must have used a ladder to climb up to the eyepiece when viewing objects located more than 35° or 40° above the horizon. He used candle light to record the time, the south polar distance and a description of each object seen as he swept back and forth across the southern sky.

Table 1: Reflectivity and magnitude limits for a 45% tin speculum mirror telescope.*

λ (nm)	d₅ (cm)	pr _s (%)	pr _m (%)	d _m (cm)	m _v Iimit
450	23	61	86	16.3	13.1
650	23	65	88	16.8	13.2

^{*} After 6 months

4 THE DUNLOP CATALOGUE

Dunlop's catalogue lists most of the bright non-stellar objects in the far southern sky, including the following distinctive types of objects:

Globular Clusters: NGC 104 (47 Tuc), 2808, 5139 (ω Cen), 6397, 6541 and 6752;

Nebulae: NGC 2070 (Tarantula), 3199, 3324, 3372 (η Car):

Open Clusters: NGC 2547, 3114, 3293, 3532, 4755 (κ Cru) and 6231;

Planetary Nebulae: NGC 2818A (in an open cluster), 5189, 6563; and

Galaxies: NGC 55, 300, 1291, 1313, 1316, 1553, 4945, 5128 (Cen A), 6744 and 7793.

Images and Dunlop's descriptions of globular clusters, galactic nebulae and galaxies can be seen on picasaweb (Cozens, 2009). The images are $28 \times 28'$ in size (except where the caption says 'wide'), with north at the top.

Two pages from the printed catalogue are shown in Figures 3 and 4. The objects in it were arranged by south polar distance (SPD) from declination -77° to -28°. Many entries in Dunlop's catalogue have not been positively identified, but it seems that no one has systematically worked through the whole catalogue to ascertain if more objects could be identified since Herschel identified 211 of these objects back in the 1830s. Using modern digital star atlases with accurate positions, and using Dunlop's original hand-written notes (available on microfilm) and other images, the first author has identified many new objects.

「 113 _]

VIII. A catalogue of nebulæ and clusters of stars in the southern hemisphere, observed at Paramatta in New South Wales, by James Dunlop, Esq. In a letter addressed to Sir Thomas Makdougall Brisbane, Bart. K.C.B. late Governor of New South Wales. Presented to the Royal Society by John Frederick William Herschel, Esq. Vice President.

Read December 20, 1827.

THE following nebulæ and clusters of stars in the southern hemisphere were observed by me at my house in Paramatta, situated about 6" of a degree south and about 1s.78 of time east of the Brisbane Observatory. The observations were made in the open air, with an excellent 9-feet reflecting telescope, the clear aperture of the large mirror being nine inches. This telescope was occasionally fitted up as a meridian telescope, with a strong iron axis firmly attached to the lower side of the tube nearly opposite the cell of the large mirror, and the ends of the axis rested in brass Y's, which were screwed to blocks of wood let into the ground about 18 inches, and projecting about 4 inches above the ground; one end of the axis carried a brass semicircle divided into half degrees and read off by a vernier to minutes. The position and index error of the instrument were ascertained by the passage of known stars. The eye end of the telescope was raised or lowered by a cord over a pulley attached to a strong wooden post let into the ground about two feet: with this apparatus I have observed a sweep of eight or ten degrees in breadth with very little deviation of the instrument from the plane of the meridian, and the tremor was very little even with a considerable magnifying power. I made drawings or representations of a great number of the nebulæ and clusters at the time of observation, several of which are annexed to this paper; and also very correct drawings of the Nebulæ major and minor, together with a representation of the milky nebulosity surrounding the star η Robur Caroli. The places of the MDCCCXXVIII.

Figure 3: The Second page from Dunlop's catalogue of southern nebulae and clusters of stars.

These include 187 objects outside the Magellanic Clouds (78 open clusters, 34 globular clusters, 50 galaxies, 4 planetary nebulae, 3 nebulae, 12 asterisms and 4 other objects) and about 150 objects in the Large and Small Magellanic Clouds, giving a grand total of 335 objects. A further 37 objects in the catalogue were entered more than once, with two different coordinate positions. Table 2 lists the 187 objects; some

objects are uncertain, and these are marked with an asterisk. The remaining objects seem to be faint double stars. Apparently Dunlop was unable to distinguish between small nebulae and faint (magnitude 11-13) double stars with his poor quality eyepieces. It is not possible to identify most of the double stars because in each instance there are generally several within 20' of the Dunlop position.

MR. DUNLOP'S CATALOGUE OF NEBULÆ AND

small stars in the Nebulæ major and minor, and also those accompanying the Robert Caroli. I monthsized by the month of the parties of the state of the state of the state of the state of the stars being laid down upon the chart, enabled me to delineate the nebulosity very accurately.

The ashular are arranged in the order of their south polar distances to the necessary minute for 1887, and in some for each degree in the order of their right ascension. The column on the right hand shows the number of times the object has been observed.

The reductions and arrangement have been principally made since my return to Europe; and I trust this catalogue of the nebulæ will be found an acceptable addition to that knowledge which the Brisbene observatory has been the means of putting the world in possession of, respecting that important and hitherto but little known portion of the heavens.

No.	Ž.	R	88.	S.P	.D.		No.of
. 100 2	4 4		18	e e		de la companya del companya de la companya del companya de la companya del la companya de la com	
. 3	*	83	0	15	41	A fidut policie, about 14 long, irregular figure, radios bemobed. This is involved in the margin of the biologic militare, conserved as second	1.
. 6	4	41	泰	15	200	A small round private, about 10° distribute announcement and a	*
4						A little count delaite, about 100 diameter consequences consequences	1
	告	礟	12	1.5	40	A mail fair minds, about 10° or 10° distribute agreement was	Sec.
						А. Сем подоба, борта во верествення поличення в поличения в поличе	1
						A find to the solution of the solution with a solution of the	1
. 0						A seed some state and let discover an expensive an expensive and a seed of the	·
- #	ì		12	1		A friet solule, about 17 diament, of an impaint mond figure	
	1		3	ž.	4	An eligibility of the line of the land of the same of	21

Figure 4: The third page from Dunlop's catalogue of southern nebulae and clusters of stars.

The catalogue contains other problems, principally positional inaccuracies of 10-20'. Dunlop took just seven months to compile this catalogue, and he did not allow enough time to check it properly. By comparison, Messier took 24 years to make his catalogue of just 109 objects. Nonetheless, Dunlop's catalogue is very significant as it is the first catalogue of southern galaxies and of objects in the two Magellanic Clouds.

John Herschel failed to rediscover many of the objects in the Dunlop catalogue, including more than 20 open clusters, 2 globular clusters and 4 galaxies. This wealthy English amateur (see Chapman, 1993) spent 46 months assembling his catalogue, using a much larger and better-quality telescope. Although Herschel (1847) states that he searched diligently for objects in Dunlop's catalogue, these omissions suggest

otherwise. Some Dunlop objects missed by Herschel are listed in Table 3.

The following are descriptions from the Dunlop catalogue of a sample of objects.

D16 in the SMC is now known as Lindsay 104. Dunlop wrote "A very faint nebula of a round figure, about 2' diameter, with a small star in the north margin." Herschel missed this object.

D175 in the LMC is now identified as NGC 1929, 34, 35, 36 and 37. Dunlop wrote "A pretty large rather faint nebula, about 5' diameter, irregular figure, partly resolvable into stars of mixt magnitudes. The nebulous matter has several seats of attraction, or rather it is a cluster of small nebulae with strong nebulosity common to all." Herschel listed five objects here; Dunlop saw several of them.

D271 is the open cluster Melotte 105. Dunlop wrote: "A rather bright nebula, about 2.5' or 3' long and 1' broad, in the form of a crescent, the convex side preceding; no condensation of the nebulous matter towards any point. This is easily resolvable into many stars of some considerable magnitude, arranged in pretty regular lines, with the nebula remaining, which is also resolvable into extremely minute stars. This is probably two clusters in the same line, Figure 10." Herschel missed this open cluster. Figure 5 shows Dunlop's drawings, including Melotte 105 in Dunlop's Figure 10.

D332 is the nebula NGC 3199. Dunlop wrote "A very faint ray of nebula, about 2' broad, and 6' or 7' long, joining two small stars at the south following extremity, which are very slightly involved, but their lustre is not diminished from that of similar small stars in the field. The north extremity also joins a group of small stars, but they are not involved. Figure 15." Figure 5 includes Dunlop's Figure 15. Dunlop's position was 1° north of the nebula but his description and diagram match. It would not have been easy for Dunlop to read the south polar distance scale with a candle while trying to maintain his night vision.

Table 3: Some Dunlop objects not catalogued by Herschel.

Dunlop	Current ID	Notes
		Open cluster also in Lacaille's
D330	IC2488	catalogue
D437	IC 1633	Galaxy
D281	IC 2714	Open cluster
D402	IC 4651	Open cluster
D255	IC 5250	Galaxy
		Galaxy probably seen by
D546	IC 5332	Dunlop
D611	NGC 5824	Globular cluster
D417	NGC 6352	Globular cluster
D608	NGC 7793	Galaxy
D391	Cr307	Open cluster
D224	Har 6	Open cluster
D244	Har 8	Open cluster
D258	Mel 101	Open cluster
D271	Mel 105	Open cluster
D430	Mrk 18	Open cluster
D372	Ru 78	Open cluster
D299	Ru 164	Open cluster
D308	Tr 13	Open cluster
D310	Tr 17	Open cluster
D358	Tr 23	Open cluster
D537	Tr 25	Open cluster

D417 is the globular cluster NGC 6352. Dunlop wrote "A rather faint nebula, of an irregular round figure, 4' diameter, slightly branched; easily resolvable into stars, with slight compression of the stars to the centre." Herschel missed this object.

D480 is the magnitude 11.9 galaxy NGC 1487. Dunlop wrote "A very faint ill-defined nebula, with two or three very small stars in it, and a small star following." This is probably the faintest galaxy in Dunlop's catalogue, and the two nearby stars would have helped him see it.

D564 is the open cluster and planetary nebula NGC 2818/2818A. Dunlop wrote "A pretty large faint nebula of a round figure, 6' or 8' diameter; the nebulosity is faintly diffused to a considerable extent. There is a small nebula in the north preceding side, which is probably a condensation of the faint diffused nebulous matter; the large nebula is resolvable into stars with nebula remaining."

Table 2: Identified Dunlop objects, outside of the Magellanic Clouds.

Abbreviations used in this Table:

Dun # Dunlop number

Name The NGC number is generally given, unless otherwise indicated

IC Index Catalogue

Lac, H, D Lacaille, William Herschel, Dunlop repeat object

Type The type of object GC Globular Cluster OC Open Cluster PN Planetary Nebula

Gxy Galaxy

MW Milky Way star cloud Em Neb Emission Nebula

m_v Visual magnitude (where known) Size In ' except PN which are in "

RA and Dec J2000 position from the ESO(B) catalogue and other sources, given in fractions of an hour or a degree

Offset Distance from the correct position to Dunlop's position

Dun	Name (NGC/IC)	Notes	Туре	Const	m _v	Size	RA 2000	Dec 2000	Offset (')
1		GSC9368335, copy error	D*	Men	12.5	0.9	4.411	-77.33	60.1
18	104	47 Tuc	GC	Tuc	4.0	50.0	0.401	-72.07	1.1
62	362		GC	Tuc	6.8	12.9	1.054	-70.83	1.6
67	4372		GC	Mus	7.2	18.6	12.436	-72.70	25.4
68	6101		GC	Aps	9.2	10.7	16.430	-72.20	4.4

69	6777	Lac I.13	Ast	Pav	8.0	2.0	19.447	-71.50	2.1
164	4833		GC	Mus	6.9	13.5	12.993	-70.88	4.7
206	1313	D 205, D 207	Gxy	Ret	9.2	9.1	3.304	-66.48	3.9
224		Harvard 6	OC	Mus	10.7	5.0	12.633	-68.42	10.0
225	6362		GC	Ara	8.1	10.7	17.532	-67.03	11.0
244		Harvard 8	OC	Mus	9.5	4.0	13.300	-67.12	8.2
252	5189		PN	Mus	9.5	140"	13.559	-65.97	14.6
255	IC 5250		Gxy	Tuc	11.1	3.1	22.788	-65.05	3.5
258		Melotte 101	OC	Car	8.2	15.0	10.703	-65.10	27.1
262	6744		Gxy	Pav	8.8	20.0	19.163	-63.85	11.2
263	7083		Gxy	Ind	11.4	3.9	21.596	-63.90	18.7
264	1559		Gxy	Ret	10.7	3.5	4.294	-62.78	17.8
265	2808		GC	Car	6.2	13.8	9.201	-64.85	20.5
271		Melotte 105	OC	Car	9.0	5.0	11.328	-63.48	4.6
272	4609		OC	Cru	6.9	5.0	12.705	-62.98	8.7
273	5281		OC	Cen	5.9	8.0	13.777	-62.90	2.1
281	IC 2714		OC	Car	8.2	15.0	11.289	-62.72	6.3
282	5316		OC	Cen	6.0	13.0	13.899	-61.87	3.1
289	3766		OC	Cen	5.3	12.0	11.602	-61.62	10.2
290*		Rup 95	OC	Cen		5.0	9.727	-61.13	8.6
291	4103		OC	Cru	7.4	6.0	12.111	-61.25	11.6
292	4349		OC	Cru	7.4	15.0	12.403	-61.87	4.8
295	6752		GC	Pav	5.3	20.4	19.181	-59.98	10.3
296	1672		Gxy	Dor	10.2	6.6	4.762	-59.23	14.4
297	3114		OC	Car	4.2	35.0	10.042	-60.12	9.6
299		Rup 164	OC	Cen		2.0	11.514	-60.73	2.2
300	4439		OC	Cru	8.4	4.0	12.475	-60.10	7.5
301	4755	kappa Cru	OC	Cru	4.2	10.0	12.893	-60.33	4.6
302	5617		OC	Cen	6.3	10.0	14.496	-60.70	2.5
304	6025		OC	TrA	5.1	12.0	16.062	-60.50	5.9
306	1543		Gxy	Ret	10.3	4.9	4.212	-57.73	11.7
308*		Trump 13	OC	Car	11.3	5.0	10.397	-60.13	29.3
309	3372	eta Car	Em Neb	Car	3.5	120.0	10.730	-56.98	11.0
310		Trump 17	OC	Car	8.9	5.0	10.940	-59.20	18.6
311	4852		OC	Cen	8.9	11.0	13.004	-59.62	7.3
312	5138	copy error	OC	Cen	7.6	7.0	13.455	-59.02	15.7
313	5606		OC	Cen	7.7	3.0	14.463	-59.62	10.6
314		Lac III.9	Ast	Cir	8.1	2.3	15.377	-59.20	1.3
315		5 stars	Ast	Nor		1.6	15.550	-58.67	18.4
316		arc of stars	Ast	Ara		4.0	16.733	-58.60	8.0
319		kite shaped asterism	Ast	Tuc		2.0	22.321	-57.13	2.9
321	3293		OC	Car	4.7	6.0	10.597	-58.23	16.7
322	3324		Em Neb	Car		5.0	10.623	-58.62	5.1
323	3532		OC	Car	3.0	55.0	11.107	-64.40	7.2
324		Lac II.11, line of 7 stars	OC	Car		55.0	11.383	-58.32	15.0
326	6087	D 335	OC	Nor	5.4	12.0	16.314	-57.93	7.3
329		Lac III.14	Ast	Ind	8.4	4.4	21.518	-56.92	5.1
330	IC 2488		OC	Vel	7.4	18.0	9.460	-56.98	2.1
331	1553	Copy error	Gxy	Dor	9.4	4.5	4.270	-55.78	503.0
332	3199	1 deg error in dec	Em Neb	Car		22.0	10.290	-57.92	60.6
333	5715		OC	Cir	9.8	5.0	14.725	-57.57	9.4
334	6005		OC	Nor	10.7	3.0	15.930	-57.43	15.6

337	1261		GC	Hor	8.3	6.9	3.204	-55.20	4.6
338	1566		Gxy	Dor	9.8	7.0	4.333	-54.93	10.9
339	1617		Gxy	Dor	10.7	4.3	4.528	-54.60	11.4
342	5662		OC	Cen	5.5	30.0	14.587	-56.55	9.0
343	5999		OC	Nor	9.0	3.0	15.869	-56.47	8.8
347*	7689		Gxy	Phe	11.7	2.9	23.554	-54.08	17.9
348	1515		Gxy	Dor	11.4	5.2	4.068	-54.10	11.6
349	3960		OC	Cen	8.3	6.0	11.843	-55.67	5.4
350		curve of stars	Ast	Lup		2.7	14.550	-55.10	10.7
351	5823		OC	Cir	7.9	12.0	15.092	-55.60	7.9
355	3330		OC	Vel	7.4	6.0	10.646	-54.12	6.2
356	5749		OC	Lup	8.8	7.0	14.815	-54.48	7.7
357	5593	copy error	OC	Lup		7.0	14.428	-54.78	20.1
358		Trump 23	OC	Nor	11.2	9.0	16.013	-53.53	3.6
359	6031	'	OC	Nor	8.5	2.0	16.126	-54.00	6.2
360	6067	D 361	OC	Nor	5.6	12.0	16.220	-54.22	1.8
362*		Norma star cloud	MW	Nor		180.0	16.350	-53.12	45.8
364	6208	. 10	OC	Ara	7.2	15.0	16.824	-53.72	8.2
366	6397		GC	Ara	5.3	25.7	17.678	-53.67	5.7
367	0007	bunch of stars	Ast	Tel	0.0	2.2	18.994	-53.68	7.4
374	6253	bulleti di stats	OC	Ara	10.2	5.0	16.985	-52.70	8.7
374	6584		GC	Tel	7.9			-52.70	
						7.9	18.311		5.9
379	6115	D 440	OC	Nor	9.8	3.4	16.407	-51.93	4.8
380	2000	Rup 119	OC	Nor	8.8	8.0	16.471	-51.50	10.9
381*	6326		PN	Ara	11.1	15"	17.346	-51.75	27.7
386	3228		OC	Vel	6.0	5.0	10.363	-51.72	7.0
388	5286		GC	Cen	7.4	9.1	13.774	-51.37	4.9
389	5927		GC	Lup	8.0	6.0	15.467	-50.67	10.5
391		D 392, Cr 307	OC	Ara	9.7	5.0	16.589	-51.00	5.5
397	2972	NGC 2999	OC	Vel	9.9	4.0	9.671	-50.32	6.9
400	6167	D 401	OC	Nor	6.7	7.0	16.576	-49.77	13.9
402	IC 4651		OC	Ara	6.9	10.0	17.414	-49.93	4.6
406	7049		Gxy	Ind	10.6	4.2	21.317	-48.55	4.8
409	1527	D 429*	Gxy	Hor	11.0	3.7	4.140	-47.88	10.1
410	2547		OC	Vel	4.7	20.0	8.178	-49.27	12.0
411	4945		Gxy	Cen	8.9	20.0	13.091	-49.47	3.4
412	6134		OC	Nor	7.2	6.0	16.463	-49.15	6.1
413	6193	also saw NGC 6200	OC	Ara	5.2	14.0	16.689	-48.75	6.6
417	6352		GC	Ara	7.8	7.1	17.425	-48.42	17.3
425*	6861	1 deg dec copy error	Gxy	Tel	11.2	2.8	20.122	-48.37	63.4
426	1433		Gxy	Hor	10.1	6.5	3.700	-47.22	18.2
430		Mrk 18, Cr 205	OC	Vel	7.8	2.0	9.009	-48.98	21.7
431	5460		OC	Cen	5.6	35.0	14.124	-48.33	6.2
437	IC 1633		Gxy	Phe	11.4	2.6	1.165	-45.92	6.3
438	1493		Gxy	Hor	11.4	3.5	3.958	-46.20	1.1
440	5139	omega Cen	GC	Cen	3.7	36.3	13.447	-47.48	4.3
442	6204	<u> </u>	OC	Ara	8.2	5.0	16.769	-47.02	16.1
445	3201		GC	Vel	6.9	18.0	10.294	-46.40	12.6
454	6216	NGC 6222	OC	Sco	10.1	4.0	16.824	-44.72	6.0
455*		Ly 14 or NGC 6249	OC	Sco	9.7	3.0	16.918	-45.23	22.4
456	6259	2, 1. 51 1400 0240	OC	Sco	8.0	10.0	17.013	-44.65	10.9
457	6388		GC	Sco	6.8	8.7	17.605	-44.73	1.5
437	0300		uu	300	0.0	0.7	17.005	-44 ./3	1.5

180 180	458		line of stars	Ast	Sco		15.0	17.726	-44.10	9.5
468		6496	iiilo oi otalo			8.6				
468										
468			Ru 80	-		10.0				
478			110 00			10.5				
475 7552 Grus-Quarlet Gxy Gru 10.7 3.4 23.270 42.58 6.9 476 7582 Grus-Quarlet Gxy Gru 11.6 5.0 23.306 42.37 24.7 477 7599 Grus-Quarlet Gxy Gru 11.4 4.4 23.323 42.26 37.0 480 1487 Faintest galaxy Gxy Eri 11.9 2.0 3.930 42.23 15.4 481 3880 Co Co 7.6 16.8 25.7 13.425 43.02 10.8 482 5128 D 470 OC Sco 8.5 7.0 116.673 443.72 3.8 487 1291 NGC 1289 Gxy Eri 8.6 9.8 3.328 44.11 4.187 3.0 490 Tr 10, copy error OC Vel 11.6 4.0 8.777 42.57 20.7 499 E331 OC Sco				_	· ·					
476 7582 Grus-Quarlet Gxy Gru 10.6 5.0 23.306 42.37 24.7 477 7590 Grus-Quarlet Gxy Gru 11.6 2.7 23.315 42.23 37.0 480 1487 Faintest galaxy Gxy Eri 11.9 2.0 3.930 42.37 15.4 481 3880 OC Gen 7.6 12.0 11.428 43.23 10.4 481 3880 OC Gen 7.6 12.0 11.428 43.23 10.4 482 5128 Gsy Gen 6.8 25.7 13.425 43.92 10.8 483 6192 D 470 OC Sco 6.5 7.0 16.673 43.37 3.8 487 1291 NGC 1289 Gxy Eri 8.6 9.8 3.288 44.111 4.5 489 2671 OC Vel 11.6 4.0 8.770 44.87 3.0 490 Tr 10, copy error OC Vel 4.6 15.0 8.777 42.57 20.7 499 6231 OC Sco 2.6 15.0 16.900 44.80 3.7 499 6231 OC Sco 2.6 15.0 16.900 44.80 3.7 507 55 Gxy Sci 8.3 32.4 0.252 38.22 5.4 508 1851 Stars in an F shape Ast Cen 29.0 12.400 44.12 13.3 510 4866 D511 = NGC 4709? Gxy Gru 10.5 4.5 12.814 41.30 13.7 514 6124 Gxy Gru 10.6 5.5 22.917 39.65 4.2 521 6268 D511 = NGC 4709? Gxy Gru 10.5 5.5 22.917 39.65 4.2 521 6268 Gru Gxy Sci 8.3 31.2 4.0 3.7 522 6318 OC Sco 5.8 40.0 16.627 40.67 1.4 538 7410 Gxy Gru 10.8 5.5 22.917 39.65 4.2 521 6268 Gru Gxy Gru 10.5 5.5 22.917 39.65 4.2 522 6318 OC Sco 9.5 6.0 17.036 39.72 2.5 523 630 Gxy Sci 8.3 21.9 0.915 37.67 8.7 531 1792 Gru Gr	_		Grue-Ouartet							
477 7590 Grue-Quartet Gxy Gru 11.6 2.7 23.315 .42.23 37.0 477 7599 Grue-Quartet Gxy Gru 11.4 4.4 23.323 .42.28 37.0 480 1487 Faintest galaxy Gxy Eri 11.9 2.0 .39.90 .42.23 10.4 481 3680 OC Cen 7.6 12.0 11.428 .43.23 10.4 482 5128 Gxy Cen 6.8 25.7 13.425 .43.02 10.8 483 6192 D 470 OC Sco 8.5 7.0 16.673 43.3 3.8 487 1291 NGC 1269 Gxy Eri 8.6 9.8 3.288 -41.11 4.5 489 2671 Tr 10.copy error OC Vel 4.6 15.0 8.777 42.57 20.7 499 6231 Tr 10.copy error OC Sco 2.6 </td <td></td> <td></td> <td></td> <td>_</td> <td></td> <td></td> <td></td> <td></td> <td></td> <td></td>				_						
477 7599 Grus-Quartet Gxy Gru 11.4 4.4 23.323 -42.26 37.0 480 1487 Faintest galaxy Gxy Eri 11.9 2.0 3.930 -42.37 15.4 481 3880 OC Cen 7.6 12.0 11.428 43.02 10.8 483 6192 D 470 OC Sco 8.5 7.0 16.673 43.07 3.8 487 1291 NGC 1269 Gxy Eri 8.6 9.8 3.288 -41.11 3.0 489 2671 OC Vel 11.6 4.0 8.770 -41.87 3.0 490 Tr 10.copy error OC Vel 4.6 15.0 8.777 -42.57 20.7 507 55 Gxy Scl 8.3 32.2 40.252 .99.22 5.4 508 1851 GC Col 7.1 11.0 5.255 .40.03 15.8 <td></td> <td></td> <td></td> <td>-</td> <td></td> <td></td> <td></td> <td></td> <td></td> <td></td>				-						
A80				-						
A81										
Section Sect			Fairitest galaxy	-						
Heat										
Heat			D 470	-						
A89										
Tr 10, copy error			NGC 1269	-						
Age		26/1								
507 55 Gxy Scl 8.3 32.4 0.252 .39.22 5.4 508 1851 GC Col 7.1 11.0 5.235 .40.03 15.8 509 stars in an F shape Ast Cen 29.0 12.400 .41.22 13.3 510 4696 D511 = NGC 4709? Gxy Cen 10.5 4.5 12.814 .41.30 13.7 514 6124 OC Sco 5.8 40.0 16.427 .40.67 1.4 518 7410 Gxy Gru 10.6 5.5 22.917 .39.65 11.7 519 996 Gxy For 11.0 3.9 2.559 .39.03 9.8 520 6242 OC Sco 6.4 9.0 16.927 .39.50 4.2 521 6268 OC Sco 6.6.4 9.0 16.927 .39.50 4.2 521 6268 OC		2001	Tr 10, copy error							
508 1851 GC Col 7.1 11.0 5.235 .40.03 15.8 509 stars in an F shape Ast Cen 29.0 12.400 .41.22 13.3 510 4696 D511 = NGC 4709? Gxy Cen 10.5 4.5 12.814 .41.30 13.7 514 6124 OC Sco 5.8 40.0 16.427 .40.67 1.4 518 7410 Gxy Gru 10.6 5.5 22.917 .39.65 11.7 519 986 Gxy For 11.0 3.9 2.559 .39.03 9.8 520 6242 OC Sco 6.4 9.0 16.927 .39.50 4.2 2.2 521 6268 OC Sco 9.5 6.0 17.036 .39.72 2.5 521 6268 OC Sco 9.5 6.0 17.036 .39.72 2.5 522 6318										
509 stars in an F shape Ast Cen 29.0 12.400 -41.22 13.3 510 4696 D511 = NGC 4709? Gxy Cen 10.5 4.5 12.814 -41.30 13.7 514 6124 OC Sco 5.8 40.0 16.427 -40.67 1.4 518 7410 Gxy Gru 10.6 5.5 22.917 -40.67 1.4 519 986 Gy For 11.0 3.9 2.559 -39.03 9.8 520 6242 OC Sco 6.4 9.0 16.927 -39.50 4.2 521 6268 OC Sco 9.5 6.0 17.036 -39.72 2.5 522 6318 OC Sco 11.8 5.0 17.270 -39.42 18.6 530 300 Gxy Scl 8.3 21.9 0.915 5.7 8.7 8.7 531 1792 <t< td=""><td></td><td></td><td></td><td>-</td><td></td><td></td><td></td><td></td><td></td><td></td></t<>				-						
510 4696 D511 = NGC 4709? Gxy Cen 10.5 4.5 12.814 -41.30 13.7 514 6124 OC Sco 5.8 40.0 16.427 -40.67 1.4 518 7410 Gxy Gru 10.6 5.5 22.917 -39.65 11.7 519 986 GXY For 11.0 3.9 2.559 -39.03 9.8 520 6242 OC Sco 6.4 9.0 16.927 -39.05 4.2 521 6268 OC Sco 9.5 6.0 17.036 -39.72 2.5 522 6318 OC Sco 11.8 5.0 17.270 -39.42 18.6 530 300 Gxy Scl 8.3 21.9 0.915 -37.67 8.7 531 1792 Gxy Col 10.2 5.2 5.088 -37.97 14.9 535 2477 OC		1851				7.1				
514 6124 OC Sco 5.8 40.0 16.427 -40.67 1.4 518 7410 Gxy Gru 10.6 5.5 22.917 -39.65 11.7 519 986 Gxy For 11.0 3.9 2.559 -39.03 9.8 520 6242 OC Sco 6.4 9.0 16.927 -39.50 4.2 521 6268 OC Sco 9.5 6.0 17.036 -39.72 2.5 522 6318 OC Sco 11.8 5.0 17.270 -39.42 18.6 530 300 Gxy Scl 8.3 21.9 0.915 -37.67 8.7 531 1792 Gxy Col 10.2 5.2 5.088 -37.97 14.9 535 2477 OC Pup 5.8 27.0 7.872 -38.55 11.5 536 6139 Tr 25 OC Sc										
518 7410 Gxy Gru 10.6 5.5 22.917 -39.65 11.7 519 986 Gxy For 11.0 3.9 2.559 -39.03 9.8 520 6242 OC Sco 6.4 9.0 16.927 -39.50 4.2 521 6268 OC Sco 9.5 6.0 17.036 -39.72 2.5 522 6318 OC Sco 11.8 5.0 17.270 -39.42 18.6 530 300 Gxy Scl 8.3 21.9 0.915 -37.67 8.7 531 1792 Gxy Col 10.2 5.2 5.088 -37.97 14.9 535 2477 OC Pup 5.8 27.0 7.872 -38.55 11.5 536 6139 Tc25 OC Sco 9.1 5.5 16.461 -38.85 23.6 537 Tr25 OC Sco			D511 = NGC 4709?	-						
519 986 Gxy For 11.0 3.9 2.559 .39.03 9.8 520 6242 OC Sco 6.4 9.0 16.927 .39.50 4.2 521 6268 OC Sco 9.5 6.0 17.036 .39.72 2.5 522 6318 OC Sco 11.8 5.0 17.270 .39.42 18.6 530 300 Gxy Scl 8.3 21.9 0.915 .37.67 8.7 531 1792 Gxy Col 10.2 5.2 5.088 .37.97 14.9 535 2477 OC Pup 5.8 27.0 7.872 .38.55 11.5 536 6139 Tr 25 OC Sco 9.1 5.5 16.461 .38.85 23.6 537 Tr 25 OC Sco 11.7 8.0 17.408 .39.02 12.8 546* IC 5332 1 deg error in dec										
520 6242 OC Sco 6.4 9.0 16.927 -39.50 4.2 521 6268 OC Sco 9.5 6.0 17.036 -39.72 2.5 522 6318 OC Sco 11.8 5.0 17.270 -39.42 18.6 530 300 Gxy Scl 8.3 21.9 0.915 -37.67 8.7 531 1792 Gxy Col 10.2 5.2 5.088 -37.97 14.9 535 2477 OC Pup 5.8 27.0 7.872 -38.55 11.5 536 6139 GC Sco 9.1 5.5 16.461 -38.85 23.6 537 Tr 25 OC Sco 11.7 8.0 17.408 -39.02 12.8 545 stars in a T shape Ast Gru 12.0 22.700 -38.10 116.4 546* IC 5332 1 deg error in dec Gxy				_						
521 6268 OC Sco 9.5 6.0 17.036 -39.72 2.5 522 6318 OC Sco 11.8 5.0 17.270 -39.42 18.6 530 300 Gxy Scl 8.3 21.9 0.915 -37.67 8.7 531 1792 Gxy Col 10.2 5.2 5.088 -37.97 14.9 535 2477 OC Pup 5.8 27.0 7.872 -38.55 11.5 536 6139 GC Sco 9.1 5.5 16.461 -38.85 23.6 537 Tr 25 OC Sco 11.7 8.0 17.408 -39.02 12.8 545 stars in a T shape Ast Gru 12.0 22.700 -38.10 116.4 546° IC 5332 1 deg error in dec Gxy Scl 10.4 8.9 23.574 -36.10 71.3 547 1317 Gxy </td <td></td>										
522 6318 OC Sco 11.8 5.0 17.270 -39.42 18.6 530 300 Gxy Scl 8.3 21.9 0.915 -37.67 8.7 531 1792 Gxy Col 10.2 5.2 5.088 -37.97 14.9 535 2477 OC Pup 5.8 27.0 7.872 -38.55 11.5 536 6139 GC Sco 9.1 5.5 16.461 -38.85 23.6 537 Tr 25 OC Sco 11.7 8.0 17.408 -39.02 12.8 545 stars in a T shape Ast Gru 12.0 22.700 -38.10 116.4 546° IC 5332 1 deg error in dec Gxy Scl 10.4 8.9 23.574 -36.10 71.3 547 1317 Gxy For 11.2 2.8 3.379 -37.20 20.1 548 1316 Gxy										
530 300 Gxy Scl 8.3 21.9 0.915 -37.67 8.7 531 1792 Gxy Col 10.2 5.2 5.088 -37.97 14.9 535 2477 OC Pup 5.8 27.0 7.872 -38.55 11.5 536 6139 GC Sco 9.1 5.5 16.461 -38.85 23.6 537 Tr 25 OC Sco 11.7 8.0 17.408 -39.02 12.8 545 stars in a T shape Ast Gru 12.0 22.700 -38.10 116.4 546* IC 5332 1 deg error in dec Gxy Scl 10.4 8.9 23.574 -36.10 71.3 547 1317 Gxy For 11.2 2.8 3.379 -37.10 15.7 548 1316 Gxy For 8.5 12.0 3.378 -37.20 20.1 549 1808 D 5										
531 1792 Gxy Col 10.2 5.2 5.088 .37.97 14.9 535 2477 OC Pup 5.8 27.0 7.872 .38.55 11.5 536 6139 GC Sco 9.1 5.5 16.461 .38.85 23.6 537 Tr 25 OC Sco 11.7 8.0 17.408 .39.02 12.8 545 stars in a T shape Ast Gru 12.0 22.700 -38.10 116.4 546* IC 5332 1 deg error in dec Gxy Scl 10.4 8.9 23.574 -36.10 71.3 547 1317 Gxy For 11.2 2.8 3.379 -37.10 15.7 548 1316 Gxy For 8.5 12.0 3.378 -37.20 20.1 549 1808 D 532 Gxy Col 10.0 6.5 5.129 -37.50 9.0 552 5										
535 2477 OC Pup 5.8 27.0 7.872 -38.55 11.5 536 6139 GC Sco 9.1 5.5 16.461 -38.85 23.6 537 Tr 25 OC Sco 11.7 8.0 17.408 -39.02 12.8 545 stars in a T shape Ast Gru 12.0 22.700 -38.10 116.4 546* IC 5332 1 deg error in dec Gxy Scl 10.4 8.9 23.574 -36.10 71.3 547 1317 Gxy For 11.2 2.8 3.379 -37.10 15.7 548 1316 Gxy For 8.5 12.0 3.378 -37.20 20.1 549 1808 D 532 Gxy Col 10.0 6.5 5.129 -37.50 9.0 552 5986 GC Lup 7.6 9.8 15.768 -37.78 5.2 556 628				_						
536 6139 GC Sco 9.1 5.5 16.461 -38.85 23.6 537 Tr 25 OC Sco 11.7 8.0 17.408 -39.02 12.8 545 stars in a T shape Ast Gru 12.0 22.700 -38.10 116.4 546* IC 5332 1 deg error in dec Gxy Scl 10.4 8.9 23.574 -36.10 71.3 547 1317 Gxy For 11.2 2.8 3.379 -37.10 15.7 548 1316 Gxy For 8.5 12.0 3.378 -37.20 20.1 549 1808 D 532 Gxy Col 10.0 6.5 5.129 -37.50 9.0 552 5986 GC Lup 7.6 9.8 15.768 -37.78 5.2 556 6281 D555 is 32' in pa252 OC Sco 5.4 8.0 17.078 -37.98 5.6				-						
537 Tr 25 OC Sco 11.7 8.0 17.408 -39.02 12.8 545 stars in a T shape Ast Gru 12.0 22.700 -38.10 116.4 546* IC 5332 1 deg error in dec Gxy Scl 10.4 8.9 23.574 -36.10 71.3 547 1317 Gxy For 11.2 2.8 3.379 -37.10 15.7 548 1316 Gxy For 8.5 12.0 3.378 -37.20 20.1 549 1808 D 532 Gxy Col 10.0 6.5 5.129 -37.50 9.0 552 5986 GC Lup 7.6 9.8 15.768 -37.78 5.2 556 6281 D555 is 32' in pa252 OC Sco 5.4 8.0 17.078 -37.98 5.6 557 6441 GC Sco 7.2 7.8 17.837 -37.05 2.7					-					
545 stars in a T shape Ast Gru 12.0 22.700 -38.10 116.4 546* IC 5332 1 deg error in dec Gxy Scl 10.4 8.9 23.574 -36.10 71.3 547 1317 Gxy For 11.2 2.8 3.379 -37.10 15.7 548 1316 Gxy For 8.5 12.0 3.378 -37.20 20.1 549 1808 D 532 Gxy Col 10.0 6.5 5.129 -37.50 9.0 552 5986 GC Lup 7.6 9.8 15.768 -37.78 5.2 556 6281 D555 is 32' in pa252 OC Sco 5.4 8.0 17.078 -37.98 5.6 557 6441 GC Sco 7.2 7.8 17.837 -37.05 2.7 559 Bernes 157 Dark neb CrA 80.0 19.050 -37.15 40.6 <t< td=""><td></td><td>6139</td><td></td><td></td><td></td><td></td><td></td><td></td><td></td><td></td></t<>		6139								
546* IC 5332 1 deg error in dec Gxy Scl 10.4 8.9 23.574 -36.10 71.3 547 1317 Gxy For 11.2 2.8 3.379 -37.10 15.7 548 1316 Gxy For 8.5 12.0 3.378 -37.20 20.1 549 1808 D 532 Gxy Col 10.0 6.5 5.129 -37.50 9.0 552 5986 GC Lup 7.6 9.8 15.768 -37.78 5.2 556 6281 D555 is 32' in pa252 OC Sco 5.4 8.0 17.078 -37.98 5.6 557 6441 GC Sco 7.2 7.8 17.837 -37.05 2.7 559 Bernes 157 Dark neb CrA 80.0 19.050 -37.15 40.6 562 1365 copy error Gxy For 9.6 11.2 3.560 -36.13 128.9<	537		Tr 25	OC	Sco	11.7	8.0	17.408	-39.02	12.8
547 1317 Gxy For 11.2 2.8 3.379 -37.10 15.7 548 1316 Gxy For 8.5 12.0 3.378 -37.20 20.1 549 1808 D 532 Gxy Col 10.0 6.5 5.129 -37.50 9.0 552 5986 GC Lup 7.6 9.8 15.768 -37.78 5.2 556 6281 D555 is 32' in pa252 OC Sco 5.4 8.0 17.078 -37.98 5.6 557 6441 GC Sco 7.2 7.8 17.837 -37.05 2.7 559 Bernes 157 Dark neb CrA 80.0 19.050 -37.15 40.6 562 1365 copy error Gxy For 9.6 11.2 3.560 -36.13 128.9 563 2546 OC Pup 6.3 41.0 8.207 -37.63 16.1 564 <td></td> <td></td> <td>•</td> <td></td> <td>Gru</td> <td></td> <td></td> <td></td> <td></td> <td></td>			•		Gru					
548 1316 Gxy For 8.5 12.0 3.378 -37.20 20.1 549 1808 D 532 Gxy Col 10.0 6.5 5.129 -37.50 9.0 552 5986 GC Lup 7.6 9.8 15.768 -37.78 5.2 556 6281 D555 is 32' in pa252 OC Sco 5.4 8.0 17.078 -37.98 5.6 557 6441 GC Sco 7.2 7.8 17.837 -37.05 2.7 559 Bernes 157 Dark neb CrA 80.0 19.050 -37.15 40.6 562 1365 copy error Gxy For 9.6 11.2 3.560 -36.13 128.9 563 2546 OC Pup 6.3 41.0 8.207 -37.63 16.1 564 2818 Data is for PN OC & PN Pyx 11.6 35" 9.269 -36.62 17.2	546*	IC 5332	1 deg error in dec	-	Scl		8.9			71.3
549 1808 D 532 Gxy Col 10.0 6.5 5.129 -37.50 9.0 552 5986 GC Lup 7.6 9.8 15.768 -37.78 5.2 556 6281 D555 is 32' in pa252 OC Sco 5.4 8.0 17.078 -37.98 5.6 557 6441 GC Sco 7.2 7.8 17.837 -37.05 2.7 559 Bernes 157 Dark neb CrA 80.0 19.050 -37.15 40.6 562 1365 copy error Gxy For 9.6 11.2 3.560 -36.13 128.9 563 2546 OC Pup 6.3 41.0 8.207 -37.63 16.1 564 2818 Data is for PN OC & PN Pyx 11.6 35" 9.269 -36.62 17.2 568 6400 OC Sco 8.8 12.0 17.670 -36.93 4.6	547	1317		Gxy	For	11.2	2.8	3.379	-37.10	15.7
552 5986 GC Lup 7.6 9.8 15.768 -37.78 5.2 556 6281 D555 is 32' in pa252 OC Sco 5.4 8.0 17.078 -37.98 5.6 557 6441 GC Sco 7.2 7.8 17.837 -37.05 2.7 559 Bernes 157 Dark neb CrA 80.0 19.050 -37.15 40.6 562 1365 copy error Gxy For 9.6 11.2 3.560 -36.13 128.9 563 2546 OC Pup 6.3 41.0 8.207 -37.63 16.1 564 2818 Data is for PN OC & PN Pyx 11.6 35" 9.269 -36.62 17.2 568 6400 OC Sco 8.8 12.0 17.670 -36.93 4.6 573 6723 GC Sgr 6.8 11.0 18.993 -36.62 17.2	548			Gxy	For	8.5	12.0			20.1
556 6281 D555 is 32' in pa252 OC Sco 5.4 8.0 17.078 -37.98 5.6 557 6441 GC Sco 7.2 7.8 17.837 -37.05 2.7 559 Bernes 157 Dark neb CrA 80.0 19.050 -37.15 40.6 562 1365 copy error Gxy For 9.6 11.2 3.560 -36.13 128.9 563 2546 OC Pup 6.3 41.0 8.207 -37.63 16.1 564 2818 Data is for PN OC & PN Pyx 11.6 35" 9.269 -36.62 17.2 568 6400 OC Sco 8.8 12.0 17.670 -36.93 4.6 573 6723 GC Sgr 6.8 11.0 18.993 -36.62 17.2 574 1380 Gxy For 10.2 4.8 3.608 -34.97 19.6	549	1808	D 532	Gxy	Col	10.0	6.5	5.129	-37.50	9.0
557 6441 GC Sco 7.2 7.8 17.837 -37.05 2.7 559 Bernes 157 Dark neb CrA 80.0 19.050 -37.15 40.6 562 1365 copy error Gxy For 9.6 11.2 3.560 -36.13 128.9 563 2546 OC Pup 6.3 41.0 8.207 -37.63 16.1 564 2818 Data is for PN OC & PN Pyx 11.6 35" 9.269 -36.62 17.2 568 6400 OC Sco 8.8 12.0 17.670 -36.93 4.6 573 6723 GC Sgr 6.8 11.0 18.993 -36.62 17.2 574 1380 Gxy For 10.2 4.8 3.608 -34.97 19.6 578 2298 GC Pup 9.3 6.8 6.816 -36.00 5.7 590 134		5986			Lup		9.8			5.2
559 Bernes 157 Dark neb CrA 80.0 19.050 -37.15 40.6 562 1365 copy error Gxy For 9.6 11.2 3.560 -36.13 128.9 563 2546 OC Pup 6.3 41.0 8.207 -37.63 16.1 564 2818 Data is for PN OC & PN Pyx 11.6 35" 9.269 -36.62 17.2 568 6400 OC Sco 8.8 12.0 17.670 -36.93 4.6 573 6723 GC Sgr 6.8 11.0 18.993 -36.62 17.2 574 1380 Gxy For 10.2 4.8 3.608 -34.97 19.6 578 2298 GC Pup 9.3 6.8 6.816 -36.00 5.7 590 134 D 599 Gxy Scl 10.5 8.5 0.506 -33.23 18.3 591 <td></td> <td>6281</td> <td>D555 is 32' in pa252</td> <td></td> <td>Sco</td> <td>5.4</td> <td>8.0</td> <td>17.078</td> <td>-37.98</td> <td>5.6</td>		6281	D555 is 32' in pa252		Sco	5.4	8.0	17.078	-37.98	5.6
562 1365 copy error Gxy For 9.6 11.2 3.560 -36.13 128.9 563 2546 OC Pup 6.3 41.0 8.207 -37.63 16.1 564 2818 Data is for PN OC & PN Pyx 11.6 35" 9.269 -36.62 17.2 568 6400 OC Sco 8.8 12.0 17.670 -36.93 4.6 573 6723 GC Sgr 6.8 11.0 18.993 -36.62 17.2 574 1380 Gxy For 10.2 4.8 3.608 -34.97 19.6 578 2298 GC Pup 9.3 6.8 6.816 -36.00 5.7 590 134 D 599 Gxy Scl 10.5 8.5 0.506 -33.23 18.3 591 1350 Gxy For 10.7 5.2 3.519 -33.62 15.0		6441			Sco	7.2	7.8	17.837	-37.05	2.7
563 2546 OC Pup 6.3 41.0 8.207 -37.63 16.1 564 2818 Data is for PN OC & PN Pyx 11.6 35" 9.269 -36.62 17.2 568 6400 OC Sco 8.8 12.0 17.670 -36.93 4.6 573 6723 GC Sgr 6.8 11.0 18.993 -36.62 17.2 574 1380 Gxy For 10.2 4.8 3.608 -34.97 19.6 578 2298 GC Pup 9.3 6.8 6.816 -36.00 5.7 590 134 D 599 Gxy Scl 10.5 8.5 0.506 -33.23 18.3 591 1350 Gxy For 10.7 5.2 3.519 -33.62 15.0	559		Bernes 157				80.0	19.050		40.6
564 2818 Data is for PN OC & PN Pyx 11.6 35" 9.269 -36.62 17.2 568 6400 OC Sco 8.8 12.0 17.670 -36.93 4.6 573 6723 GC Sgr 6.8 11.0 18.993 -36.62 17.2 574 1380 Gxy For 10.2 4.8 3.608 -34.97 19.6 578 2298 GC Pup 9.3 6.8 6.816 -36.00 5.7 590 134 D 599 Gxy Scl 10.5 8.5 0.506 -33.23 18.3 591 1350 Gxy For 10.7 5.2 3.519 -33.62 15.0		1365	copy error	-	For		11.2			128.9
568 6400 OC Sco 8.8 12.0 17.670 -36.93 4.6 573 6723 GC Sgr 6.8 11.0 18.993 -36.62 17.2 574 1380 Gxy For 10.2 4.8 3.608 -34.97 19.6 578 2298 GC Pup 9.3 6.8 6.816 -36.00 5.7 590 134 D 599 Gxy Scl 10.5 8.5 0.506 -33.23 18.3 591 1350 Gxy For 10.7 5.2 3.519 -33.62 15.0	563	2546		OC	Pup	6.3	41.0	8.207	-37.63	16.1
573 6723 GC Sgr 6.8 11.0 18.993 -36.62 17.2 574 1380 Gxy For 10.2 4.8 3.608 -34.97 19.6 578 2298 GC Pup 9.3 6.8 6.816 -36.00 5.7 590 134 D 599 Gxy Scl 10.5 8.5 0.506 -33.23 18.3 591 1350 Gxy For 10.7 5.2 3.519 -33.62 15.0	564	2818	Data is for PN	OC & PN	Рух	11.6	35"	9.269	-36.62	17.2
574 1380 Gxy For 10.2 4.8 3.608 -34.97 19.6 578 2298 GC Pup 9.3 6.8 6.816 -36.00 5.7 590 134 D 599 Gxy Scl 10.5 8.5 0.506 -33.23 18.3 591 1350 Gxy For 10.7 5.2 3.519 -33.62 15.0	568	6400		OC	Sco	8.8	12.0	17.670	-36.93	4.6
578 2298 GC Pup 9.3 6.8 6.816 -36.00 5.7 590 134 D 599 Gxy Scl 10.5 8.5 0.506 -33.23 18.3 591 1350 Gxy For 10.7 5.2 3.519 -33.62 15.0	573	6723		GC	Sgr	6.8	11.0	18.993	-36.62	17.2
590 134 D 599 Gxy Scl 10.5 8.5 0.506 -33.23 18.3 591 1350 Gxy For 10.7 5.2 3.519 -33.62 15.0	574	1380		Gxy	For	10.2	4.8	3.608	-34.97	19.6
591 1350 Gxy For 10.7 5.2 3.519 -33.62 15.0	578	2298		GC	Pup	9.3	6.8	6.816	-36.00	5.7
	590	134	D 599	Gxy	Scl	10.5	8.5	0.506	-33.23	18.3
594 2090 Gxy Col 11.3 4.9 5.784 -34.25 3.3	591	1350		Gxy	For	10.7	5.2	3.519	-33.62	15.0
	594	2090		Gxy	Col	11.3	4.9	5.784	-34.25	3.3

597*	6444		OC	Sco		12.0	17.826	-34.82	26.1
600	1532		Gxy	Eri	10.6	11.1	4.201	-32.87	7.5
604		5 stars	Ast	Sco		2.5	16.883	-33.65	16.6
605		Star cloud and Dark nebula B283	MW & Dark nebula	Sco		85.0	17.817	-33.87	95.9
606*	6563		PN	Sgr	10.8	54"	18.201	-33.87	36.5
607	6652		GC	Sgr	8.5	3.5	18.596	-32.98	34.0
608	7793		Gxy	Scl	9.2	9.3	23.964	-32.58	14.5
609	2658		OC	Рух	9.2	12.0	8.724	-32.65	3.3
611	5824		GC	Lup	9.1	6.2	15.066	-33.07	27.9
612*	6405	M6 or NGC 6416	OC	Sco	4.2	25.0	17.668	-32.22	13.6
613	6637	M 69, not Lac I.11	GC	Sgr	7.6	7.1	18.523	-32.33	27.2
614	6681	M70	GC	Sgr	7.8	7.8	18.720	-32.28	19.6
616	2243		OC	СМа	9.4	5.0	6.493	-31.28	33.4
617	3621	H I 241, D 610	Gxy	Нуа	9.2	12.3	11.305	-32.80	9.4
619	6569	H II 201	GC	Sgr	8.4	5.8	18.227	-31.82	14.8
620	6809	M55	GC	Sgr	6.3	19.0	19.667	-30.95	25.7
621	613	H I 281	Gxy	Scl	10.1	5.5	1.572	-29.42	37.0
622	2997	H V 50	Gxy	Ant	9.6	8.9	9.761	-31.18	14.7
623	5253	H II 638	Gxy	Cen	10.7	5.0	13.666	-31.63	2.5
624	6715	M54	GC	Sgr	7.7	9.1	18.918	-30.47	28.9
626	2489	H VII 23	OC	Pup	7.9	8.0	7.938	-30.05	30.3
627	6266	M62	GC	Oph	6.4	14.0	17.020	-30.10	11.1
628	5236	M83, copy error	Gxy	Hya	7.6	11.0	13.617	-29.87	159.8
629	6316	H I 45	GC	Oph	8.1	4.9	17.277	-28.13	37.1

5 ASTROMETRY

The first consideration in analysing the Dunlop catalogue was the discrepancies in the positions given for the identified objects. In the printed catalogue the Right Ascension and Declination of each object was given in 1827 coordinates. Before analysis these coordinates were converted to J2000. Analysis was carried out at equinox J2000 after precession to that date using the Starlink precession program COCO. No allowance for proper motion was made. The J2000 positions were then compared to accurate coordinates obtained from the ESO (B) catalogue (Lauberts, 1982), where coordinates are given for both B1950 and J2000. The offsets between the Dunlop position and the position given in the ESO (B) catalogue were calculated, in the sense ESO (B) minus Dunlop.

General trends become obvious when all objects are considered. Figure 6 plots the difference in Right Ascension against the difference in Declination. It

Table 4: Some copy errors in Dunlop's published catalogue.

Dunlop Number	Position in Notes	Published Catalogue	Object ID
1	RA 04h 30m 00s	04h 13m 00s	60' offset
44	RA 01h 06m 02s	01h 06m 22s	N419
45	RA 01h 07m 15s	01h 07m 50s	
275	RA 14h 48m 10s	14h 18m 10s	
312	SPD 31° 58′	31° 38′	N5138
331	RA 04h 12m 30s	05h 12m 30s	N1553
357	RA 14h 50m	14h 15m	N5593
425	SPD 41° 12′	42° 12′	N6861
491	RA 09h 27m 16s	09h 07m 16s	
525	RA 18h 50m 30s	17h 50m 30s	
562	RA 03h 27m 39s	03h 37m 39s	N1365
628	RA 13h 28m 03s	13h 15m 03s	M 83

shows that Dunlop's offsets in Right Ascension (0-30') are generally worse than his offsets in Declination (0-20') and that his positions are more likely to be negative in Right Ascension and positive in Declination.

There are a number of explanations for such large positional offsets including: misidentification of a reference star during one sweep of the Large Magellanic Cloud; copying errors from his hand-written notes to the printed catalogue; and in a few cases errors of 1° in reading or recording the South Polar Distance. Some examples of copying errors are given in Table 4.

6 MAGNITUDE LIMITS

Like all early catalogues, Dunlop's catalogue does not include all objects that were bright enough to be visible to him. Nebulae and clusters are more difficult to see than stars of the same magnitude because they are larger and more diffuse. This means that the theoretical limiting magnitude calculated in Table 1 as 13.1 for stars does not apply for other types of objects.

Instead, to determine which objects he missed, a working magnitude limit was ascertained and a list of bright objects which were missed was compiled. To estimate the working magnitude limit, the magnitudes of identified objects were obtained from a modern catalogue specific to a particular type of object. Open clusters, globular clusters, nebulae and planetary nebulae were found to be unsuitable for finding the working magnitude limit of Dunlop's telescope. This is because open clusters vary greatly in size and detachment; there is a lack of globular clusters faint enough to test his magnitude limit; only a few diffuse nebulae have known magnitudes; and planetary nebulae are often very small and easily missed. Galaxies,

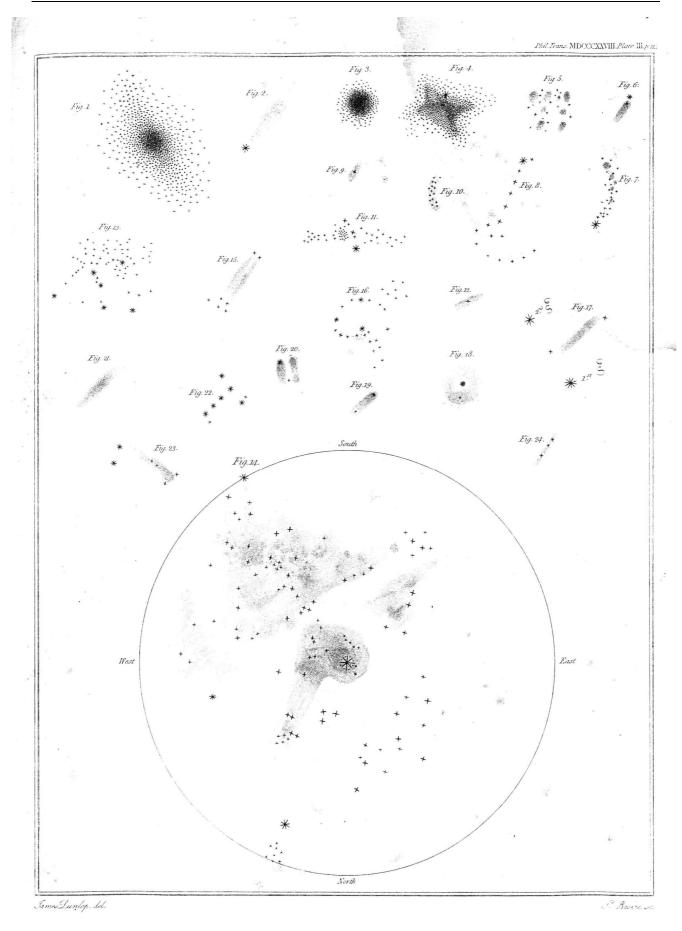


Figure 5: Dunlop's drawings of some of the objects he found.

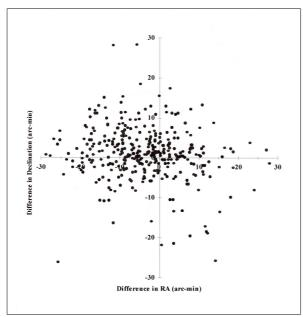


Figure 6: The difference in right ascension versus the difference in declination for identified objects in the Dunlop Catalogue (in the sense ESO – Dunlop).

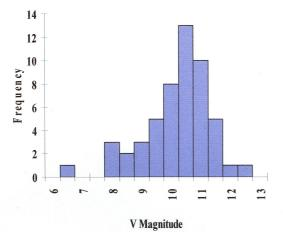


Figure 7: Histogram of the number of galaxies by half magnitude in the Dunlop catalogue.

however, do not have these limitations. Instead, the number of galaxies increases exponentially at fainter magnitudes. Dunlop's galaxies were compared with those in the LEDA galaxy catalogue (Paturel et al., 2003). Visual magnitudes were calculated using the total B magnitude (bt) minus the effective B–V colour (bve) or minus the total B–V colour (bvt), depending upon which values were given in the LEDA catalogue.

A number of different indicators were then used to determine Dunlop's working magnitude limit. These included comparisons using the following:

Table 5: Number of Dunlop objects brighter and fainter than magnitude 10.9 by type.

		Globular Clusters	Planetary Nebulae	Galaxies
Dunlop -	Bright Objects Missed	5 (12%)	10 (71%)	46 (46%)
	Faint Objects Seen	0	2	14

- histograms of the number of Dunlop galaxies and LEDA galaxies, at half-magnitude increments (Figure 7)
- the log of the cumulative frequency of Dunlop galaxies with upper and lower Poisson limits
- the log of the cumulative frequency of Dunlop galaxies and LEDA galaxies (Figure 8)
- the log of the cumulative frequency of Dunlop galaxies and a line of 0.6 gradient (Figure 8), representing the increase in density that would occur in a homogeneous Universe with a homogeneous mixture of galaxy types, and
- the magnitude at which Dunlop catalogued 50% and missed 50% of the LEDA galaxies.

Using the mean obtained from each method it was found that the working magnitude limit for the Dunlop catalogue was $m_v = 10.9$.

7 COMPLETENESS

With the working magnitude limit determined at 10.9, a list of bright objects missed by Dunlop was compiled. These objects could have been seen by Dunlop and included in his catalogue. A list of objects fainter than the working magnitude limit which were seen and catalogued by Dunlop was also compiled. The result of this analysis is summarised in Table 5.

Dunlop found most of the southern globular clusters, cataloguing 88% of those brighter than magnitude 10.9. None fainter than this was seen by him. Dunlop also catalogued 4 out of 14 (29%) planetary nebulae brighter than magnitude 10.9, and larger than 12" according to the Strasbourg-ESO catalogue (Acker, et al., 1992).

Fifty-four percent of the galaxies brighter than 10.9 were seen by Dunlop and 46% were missed. The faintest galaxy in Dunlop's catalogue is NGC 1483, at magnitude 12.3, but it is unlikely that he actually saw this. Herschel (1847) wrote the following about this object:

... very faint; pretty large; round; very gradually a little brighter in the middle; 80" across. I feel convinced that this nebula is too faint to have been seen by Mr Dunlop. Put on the 9 inch aperture, could not discern the least trace of it. Mirror polished yesterday and in high beauty. Sky superb.

The second-faintest object in the Dunlop catalogue is the magnitude 11.4 galaxy IC 1633. His description for this (D437) is: "An extremely faint small nebula; round, with a very minute bright point in the centre." His position offset is only 5.5' to the south-west. This galaxy has a bright core and Dunlop probably saw it.

Table 6 lists the four brightest globular clusters, planetary nebulae and galaxies missed by Dunlop. Suggested reasons for their omission are: NGC 1097 at declination +30°) was near his northern declination limit; NGC 5102 is near a bright star (magnitude 2.7); and it is just possible that the elliptical galaxies NGC 1399 and NGC 1549 were mistaken for stars because of dew on the optics of Dunlop's telescope.

The open cluster NGC 2516 is included in Dunlop's notes but does not appear in the printed catalogue. The galaxy NGC 253 is not in his catalogue because it is north of his declination limit. The planetary nebula NGC 5882 does not match Dunlop's description of D447. D567 is an asterism (see Table 7), not the

Globular Cluster		Planetary	Nebula	Galaxy		
Name	Magnitude	Name	Magnitude	Name	Magnitude	
NGC 6558	9.3	NGC 6302	9.7	NGC 1097	9.5	
NGC 6528	9.6	IC 4406	10.2	NGC 1399	9.6	
IC 4499	9.8	NGC 6153	10.6	NGC 5102	9.7	
NGC 6453	10.1	NGC 3211	10.7	NGC 1549	9.8	

Table 6: The four brightest globular clusters, planetary nebulae and galaxies missed by Dunlop.

planetary nebula NGC 6302, as suggested by Hartung (see Malin and Frew, 1995). The planetary nebulae NGC 3132 and NGC 3918 are in the Brisbane star catalogue (Richardson, 1835) but are not in Dunlop's catalogue of nebulae and clusters.

Analysis of Dunlop's catalogue shows that he produced a remarkably-complete catalogue in a very short time.

8 CONCLUDING REMARKS

Dunlop's catalogue contains most of the bright star clusters, nebulae and galaxies south of declination –30°, and therefore is the southern equivalent of Messier's famous northern catalogue, as suggested by Cozens and White in the June 2001 edition of *Sky and Telescope*. It unfortunately also contains a large number of entries which are probably faint double stars or asterisms, because Dunlop was unable to resolve them.

Omitting the double stars and asterisms gives rise to an impressive catalogue. We therefore believe that the Dunlop catalogue should be a useful resource for southern amateur astronomers viewing galaxies, nebulae and clusters. Table 2 lists 187 identified objects outside of the Magellanic Clouds. Objects in the Magellanic Clouds are not included as they require more detailed descriptions, which goes beyond the scope of this paper.

John Herschel failed to recover many of Dunlop's objects, but his criticisms did not take into account the limitations imposed by Dunlop's home-made equipment. Neither was the continued criticism of Dunlop by Forbes and others completely justified. James Dunlop was not a careless astronomer. He did his best with the resources he had at his disposal, and ended up producing a valuable catalogue. Yet he is virtually unknown today, a forgotten pioneer of the southern sky.

9 NOTES

 As Saunders (2004: 208, Note 115) has pointed out, J. Service, who was one of Dunlop's biographers, was far from amused by these scurrilous attacks on his illustrious relative, quoting Henry Chamberlain Russell's views that:

There are a good many very stupid mistakes in Herschel's own Catalogue, he need not have been so hard on others. The effort in those days seems to have been to get through a fearful lot of work without too much regard for quality, but times have changed since then. (Service, 1890: 177).

Russell could speak with some authority, for at that time he was Director of the Sydney Observatory and one of Australia's foremost astronomers (e.g. see Bhathal, 1991; Orchiston, 2002).

- For details of the various instruments at the Parramatta Observatory see Lomb (2004).
- 3. In his biography of Dunlop, Jervis (1926: 44) incor-

- rectly states that at this time Dunlop "... was officially appointed Astronomer Royal of New South Wales."
- 4. By way of comparison, Riekher (1957) gives the reflectivity of speculum at 555 nm as 60%, which produces a modern equivalent aperture of 15.8-cm for Dunlop's telescope. This is consistent with the values listed in Table 1

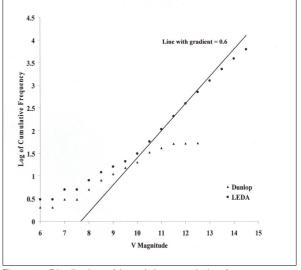


Figure 8: Distribution of log of the cumulative frequency as a function of V magnitude for the Dunlop and LEDA galaxies.

10 ACKNOWLEDGEMENTS

We are grateful to Dr David Frew (Macquarie University, Sydney) for reading and commenting on the manuscript, while the first author also wishes to thank his wife, Julie, for her secretarial help, and Dr Graeme White, who initially supervised this thesis project.

Table 7: A sample of asterisms found by Dunlop.

Dunlop	Descrip-	Constell-	Size	RA	Dec
Number	tion	ation	(')	2000	2000
509	stars in an F shape	Cen	29.0	12.400	-41.22
350	curve of stars	Lup	2.7	14.550	-55.10
315	5 stars	Nor	1.6	15.550	-58.67
316	arc of stars	Ara	4.0	16.733	-58.60
604	5 stars	Sco	2.5	16.883	-33.65
458	line of stars	Sco	8.0	17.726	-44.10
367	bunch of stars	Tel	2.2	18.994	-53.68
319	kite-shaped asterism	Tuc	2.0	22.321	-57.13
545	stars in a T shape	Gru	12.0	22.700	-38.10

11 REFERENCES

Acker, A., Ochsenbein, F., Stenholm, B., Tylenda, R., Marcout, J., and Schohn, C., 1992. *Strasbourg-ESO Catalogue of Galactic Planetary Nebulae*. Garching, European South-

- ern Observatory.
- Bergman, G.F.J., 1960. Christian Carl Ludwig Rümker (1788-1862) Australia's First Government Astronomer. Journal of the Royal Australian Historical Society, 46, 247-289
- Bhathal, R., 1991. Henry Chamberlain Russell astronomer, meteorologist and scientific entrepreneur. *Journal and Proceedings of the Royal Society of New South Wales*, 124, 1-21.
- Chapman, A., 1993. An occupation for an independent gentleman: astronomy in the life of John Herschel. *Vistas in Astronomy*, 36, 71-116.
- Cozens, G., 2009. *Dunlop* 28' (see http://picasaweb.google.com.au/dunlop1826/Dunlop28).
- Cozens, G., and White, G.L., 2001. James Dunlop: Messier of the southern sky. *Sky & Telescope*, 101 (June), 112-116.
- Dunlop, J., 1828. A catalogue of nebulae and clusters of stars in the southern hemisphere, observed at Parramatta in NSW. *Philosophical Transactions of the Royal Society*, 118, 113-151.
- Dunlop, J., 1829a. Approximate places of double stars in the southern hemisphere. *Memoirs of the Astronomical Society of London*, 3, 257-275.
- Dunlop, J., 1829b. Description of some remarkable nebulae and clusters in the southern hemisphere, observed at Parramatta, in New South Wales. *Edinburgh Journal of Science*, 10, 282-294.
- Dunlop, J., 1983. Reel M1709, National Library of Australia.
 Miscellaneous Loose Sheets, 1819-1826, Notes on the Magellanic Clouds, Nebulae, etc., Various Fragments of Catalogues, Repetitious on the Sun with Reichenbach's Circle, for the Winter Solstice 1824, Astronomy Notebook, Miscellaneous Loose Manuscripts, Royal Astronomical Society Records, 1819-1940.
- Forbes, J.D., 1849. Astronomical observations at the Cape. *The Quarterly Review*, 85, 1-31.
- Goodin, V.W.E., 1947. Parramatta Observatory the story of an absurdity, *Journal of the Royal Australian Historical Society*, 33, 173-187.
- Harris, W.E., 2003. Catalog of Parameters for Milky Way Globular Clusters (see http://physwww.mcmaster.ca/~harris/mwgc.dat).
- Herschel, J.F.W., 1847. Results of Astronomical Observations Made During the Years 1834, 5, 6, 7, 8, at the Cape of Good Hope. London, Smith, Elder & Co.
- Herschel, W., 1786. Catalogue of one thousand new nebulae and clusters of stars. *Philosophical Transactions of the Royal Society*, 76, 457-499.
- Herschel, W., 1789. Catalogue of a second thousand of new nebulae and clusters of stars; with a few introductory remarks on the construction of the heavens. *Philosophical Transactions of the Royal Society*, 79, 212-255.
- Herschel, W., 1802. Catalogue of 500 new nebulae, nebulous stars, planetary nebulae, and clusters of stars; with remarks on the construction of the heavens. *Philosophical Transactions of the Royal Society*, 92, 477-528.
- Hodierna, G.B., 1654. De Systemate Orbis Cometici, deque Admirandis Coeli Characteribus. Palermo.
- Jervis, J., 1926. Historical notes on the lives of George Caley, James Dunlop, and the Revs. W.B. Clarke and Wm. Wools. *Parramatta and District Historical Society Journal and Proceedings*, 3, 39-48.
- Lacaille, N.L. de, 1755. Sur les étoiles nébuleuses du Ciel Austral. *Memoires de l'Academie Royale*, 194-199.
- Lauberts, A., 1982. ESO/Uppsala Survey of the ESO(B) Atlas. European Southern Observatory, Garching, Germany (see http://cdsarc.u-strasbg.fr/viz-bin/VizieR?-meta.foot&-source=VII/34C
- Lomb, N., 2004. The instruments from the Parramatta Observatory. Historical Records of Australian Science, 15, 211-222.
- Malin, D., and Frew, D.J., 1995. *Hartung's Astronomical Objects for Southern Telescopes*. Cambridge, Cambridge University Press.

- Méchain, P., 1783. Ueber die Bahn des zweyten Kometen von 1781. Entdeckung einiger Nebelsterne; die Elemente der Bahn des neuen Planeten und astronomische Beobachtungen. Astronomisches Jahrbuch fur das Jahr 1786, 231-237.
- Messier, C., 1781. Catalogue des nébuleuses & des amas d'étoiles. *Connaissance des Temps* (for 1784), 227-267.
- Morrison-Low, A.D., 2004. The soldier-astronomer in Scotland: Thomas Makdougall Brisbane's scientific work in the northern hemisphere. *Historical Records of Australian Science*, 15, 151-176.
- Orchiston, W., 1988. Illuminating incidents in Antipodean astronomy: Phillip Parker King and the founding of Sydney Observatory. *Vistas in Astronomy*, 32, 285-301.
- Orchiston, W., 2002. Tebbutt vs Russell: passion, power and politics in nineteenth century Australian astronomy. In Ansari, S.M.R. (ed.). *History of Oriental Astronomy*. Dordrecht, Kluwer. Pp. 169-201.
- Paturel, G., Petit, C., Prugniel, Ph., Theureau, G., Rousseau, J., Brouty, M., Dubois, P., and Cambrésy, L., 2003. HYPERLEDA. I. Identification and designation of galaxies. *Astronomy and Astrophysics*, 412, 45-55.
- Richardson, W., 1835. Catalogue of 7385 Stars, Chiefly in the Southern Hemisphere, Prepared from Observations Made in 1822, 1823, 1824, 1825 and 1826 at the Observatory at Paramatta [sic.], New South Wales. London, His Majesty's Stationery Office.
- Riekher, Rolf. 1957, 1990. Fernrohre und ihre Meister. Berlin, Verlag Technik. Cited in Wilson, R.N., 2004, 2007. *Reflecting Telescope Optics I: Basic Design Theory and its Historical Development*. Berlin, Springer-Verlag, P. 423.
- Salmon, M., 1911. Scottish pioneers of Australia. James Dunlop, astronomer. *The Scottish Australasian*, 2, 627-628.
- Saunders, S.D., 1990. Astronomy in Colonial New South Wales: 1788 to 1858. Unpublished Ph.D. Thesis, University of Sydney.
- Saunders, S.D., 2004. Sir Thomas Brisbane's legacy to colonial science: colonial astronomy at the Parramatta Observatory, 1822-1848. *Historical Records of Australian Science*, 15, 177-209.
- Service, J., 1890. Thir Notandums, Being the Literary Recreations of Laird Canticarl of Montgrynen (of Kittle Memory) to which is Appended, A Biographical Sketch of James Dunlop, eq. Edinburgh, Pentland.
- Starlink Project, 2004. COCO (see http://www.starlink.rl.ac. Uk).
- Tolansky, S., and Donaldson, W.K., 1947. The reflectivity of speculum metal. *Journal of Scientific Instruments*, 24, 248-249.

Glen Cozens is a retired physics and mathematics teacher, and he recently completed a Ph.D. in the Centre for Astronomy at James Cook University, Townsville (Australia). His thesis was on the first three catalogues of southern clusters and nebulae, made by Lacaille (in 1751-1752), Dunlop (1826) and John Herschel (1834-1838). Glen has been observing clusters, nebulae and galaxies for thirty years, and shares his knowledge of the night sky with as many people as possible. He is the author of several popular articles.

Dr Andrew Walsh is Director of the Centre for Astronomy at James Cook University. His main research interests lie in high mass star formation within our Galaxy. He is head of the H₂O Southern Galactic Plane Survey (HOPS), which is one of the largest projects to run on the Mopra Radio Telescope, and is head of the MALT-45 project, which will use the Australia Telescope Compact array to survey the inner Galaxy.

Dr Wayne Orchiston is an Associate Professor in the Centre for Astronomy at James Cook University, where he co-ordinates the graduate program in history of astronomy. His research interests lie mainly in Cook voyage, Australian, English,

French, New Zealand and U.S. astronomy, with emphasis on comets, historically-significant telescopes and observatories, transits of Venus, nineteenth century solar eclipses and solar physics, and the history of radio astronomy.